FY2022

General Fund Analysis and Treasurer's Monthly Reports June 21, 2022



For the Month Ending May 31, 2022

> Prepared by: Karen Ervin Treasurer/CFO

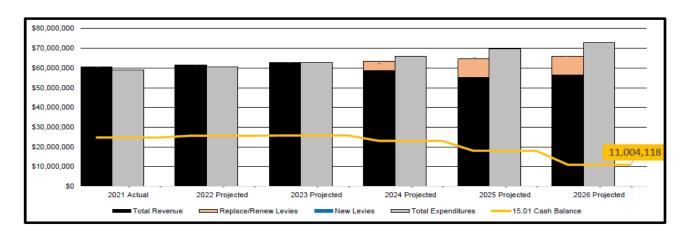
SECTION I

Five Year Forecast (May 31, 2022) General Fund Variance Analysis: Cash, Revenue, & Expenditure



Five-Year Forecast (FY 2022 - FY 2026)

LEBANON CITY SCHOOL DISTRICT - WARREN COUNTY



Forecast Summary

Lebanon City School District

Note: Cash balance (Line 7.020) plus any existing levy modeled as renewed or new during the forecast.

Fiscal Year	Fiscal Year	Fiscal Year	Fiscal Year	Fiscal Year
2022	2023	2024	2025	2026
24,748,611	25,690,098	25,796,251	23,060,673	18,032,107
61,374,904	62,721,987	58,542,826	55,195,848	56,458,903
-	-	4,693,311	9,386,609	9,386,593
-	-	-	-	-
(60,433,417)	(62,615,834)	(65,971,716)	(69,611,024)	(72,873,485)
941,487	106,153	(2,735,578)	(5,028,566)	(7,027,989)
25,690,098	25,796,251	23,060,673	18,032,107	11,004,118
-	2022 24,748,611 61,374,904 - - (60,433,417) 941,487	2022 2023 24,748,611 25,690,098 61,374,904 62,721,987 - - - - (60,433,417) (62,615,834) 941,487 106,153	2022 2023 2024 24,748,611 25,690,098 25,796,251 61,374,904 62,721,987 58,542,826 - - 4,693,311 - - - (60,433,417) (62,615,834) (65,971,716) 941,487 106,153 (2,735,578)	2022 2023 2024 2025 24,748,611 25,690,098 25,796,251 23,060,673 61,374,904 62,721,987 58,542,826 55,195,848 - - 4,693,311 9,386,609 - - - - (60,433,417) (62,615,834) (65,971,716) (69,611,024) 941,487 106,153 (2,735,578) (5,028,566)

Analysis Without Renewal Levies Included:

May,2022

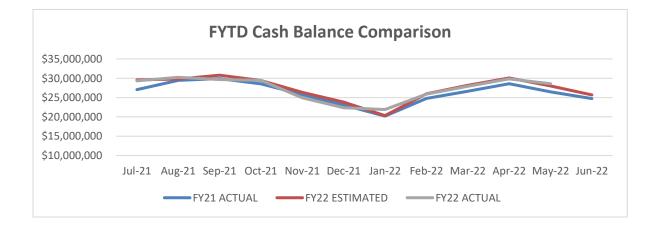
Revenue Surplus or Deficit w/o Levies	941,487	106,153	(7,428,889)	(14,415,175)	(16,414,582)
Ending Balance w/o Levies	25,690,098	25,796,251	18,367,362	3,952,187	(12,462,395)

COMPARISON OF CASH BALANCES May 31, 2022

Actual Cash Balance		\$28,580,029
Estimated Cash Balance		\$28,009,208
Variance From Estimate	OVER	\$570,821
Percent Variance From Estimate	OVER	2.04%
Previous Year Cash Balance		\$26,482,047
Current Encumbrances		\$2,114,431
Current Unencumbered Cash Balance		\$26,465,598
Current Days of Operating Cash (based on Uner	ncumbered Cash Balance)	159.84
Estimated Fiscal Year End Days of Operating Ca	ash	155.16
Minimum General Fund Cash Balance Threshold	d per Fiscal Policy	36.50
Future Goal for General Fund Cash Balance per	Fiscal Policy	120.00

DESCRIPTION: General Fund cash balance as projected on 5-year financial forecast. Actual cash balance to determine number of days of operating cash.

COMMENTS: Cash balance trending in line with the forecast.



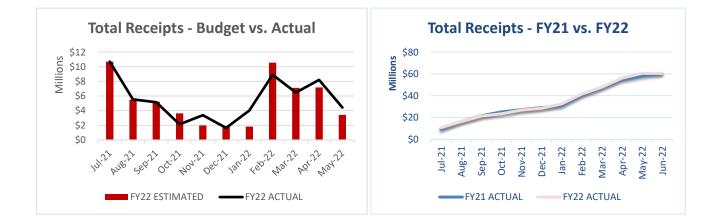
COMPARISON OF TOTAL RECEIPTS

May 31, 2022



DESCRIPTION: This category consists of all General Fund revenues contained within this report.

COMMENTS: Total receipts FYTD are trending higher than the forecast, primarily related to advances. Monthto-date variances will typically be high because certain revenue (like property tax income) comes in during specific months only. Also, the new State fair funding plan went into effect during January. This will impact both revenues and expenditures.

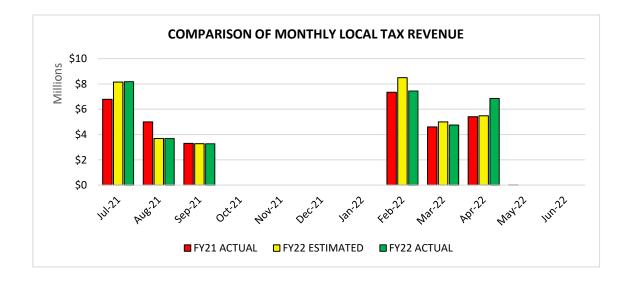


COMPARISON OF LOCAL TAXES May 31, 2022

		Monthly			Fiscal Year 2022 Year-to-Date
Actual Tax Receipts			\$0		\$34,108,231
Estimated Tax Receipts			\$0		\$34,102,603
Variance From Estimate	OVER		\$0	OVER	\$5,628
Variance From Estimate	OVER	#DIV/0!		OVER	0.02%
Actual Prior Year		\$5,	,326		\$32,442,665
Total Fiscal Year 2022 Estin	nate				\$34,102,603
Percent Of Total Estimate R	eceived				100.02%
Percent Of Budget Year Cor	mpleted		11 n	nonths	91.67%

DESCRIPTION: This category consists of real and personal property taxes. Real property taxes are received in September and April with advances being available the two months prior to settlement. Personal Property taxes are received in October and June.

COMMENTS: Total receipts FYTD are trending in line with the forecast.

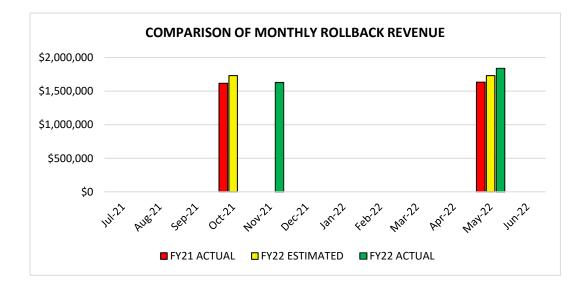


COMPARISON OF STATE ROLLBACK May 31, 2022

		Monthly		Fiscal Year 2022 Year-to-Date
Actual State Receipts		\$1,840,490		\$3,469,462
Estimated State Receipts		\$1,731,889		\$3,463,778
Variance From Estimate	OVER	\$108,601	OVER	\$5,684
Variance From Estimate	OVER	6.27%	OVER	0.16%
		* 4 004 500		
Actual Prior Year		\$1,634,530		\$3,252,694
Total Fiscal Year 2022 Estimate				\$3,463,778
Percent Of Total Estimate Received				100.16%
Percent Of Budget Year Completed		11	months	91.67%

DESCRIPTION: This category consists of homestead/rollback and \$10,000 exemptions received once for the \$10,000 exemption.

COMMENTS: Total receipts FYTD are trending in line with the forecast.

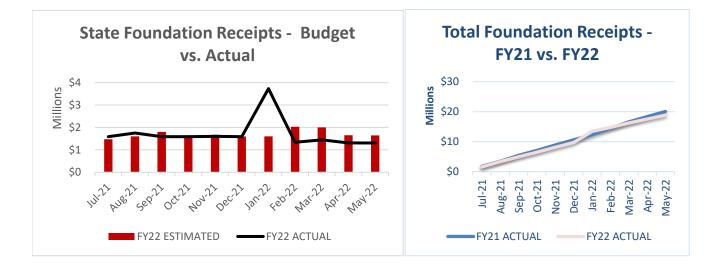


COMPARISON OF STATE FOUNDATION May 31, 2022

		Monthly		Fiscal Year 2022 Year-to-Date
Actual State Receipts		\$1,305,817		\$18,843,587
Estimated State Receipts		\$1,646,192		\$18,662,078
Variance From Estimate	UNDER	(\$340,375)	OVER	\$181,509
Variance From Estimate	UNDER	-20.68%	OVER	0.97%
Actual Prior Year		\$1,747,495		\$20,075,631
Total Fiscal Year 2022 Estimate				\$20,214,412
Percent Of Total Estimate Recei	ved			93.22%
Percent Of Budget Year Comple	ted	11	months	91.67%

DESCRIPTION: This category consists of unrestricted and restricted state aid.

COMMENTS: Total receipts FYTD are trending in line with the forecast.

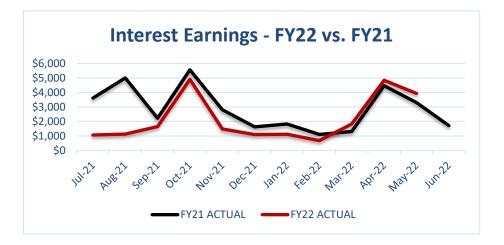


COMPARISON OF INTEREST EARNINGS May 31, 2022

		Monthly		Fiscal Year 2022 Year-to-Date
Actual Interest Receipts		\$3,936		\$23,732
Estimated Interest Receipts		\$3,068		\$30,483
Variance From Estimate	OVER	\$868	UNDER	(\$6,751)
Variance From Estimate	OVER	28.30%	UNDER	-22.15%
		1 0 040		\$20.004
Actual Prior Year		\$3,310		\$32,884
Total Fiscal Year 2022 Estimate				\$32,070
Percent Of Total Estimate Receive	ed			74.00%
Percent Of Budget Year Complete	d	11	months	91.67%

DESCRIPTION: This category consists of investment income. Currently, all interest is posted in the current month of receiving it.

COMMENTS: Trending significantly less than anticipated. This will continue to be a volatile line item due to the current economic environment and the impact of COVID-19 on the economy. This is small portion of the district's General Fund income; however, we should analyze our investment strategy to see if there is anything we can do to improve our earnings.

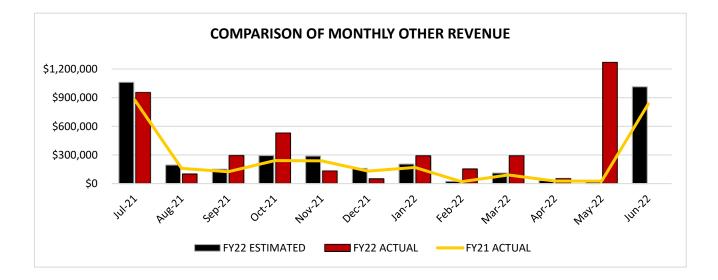


COMPARISON OF OTHER REVENUES May 31, 2022

		Monthly		Fiscal Year 2022 Year-to-Date
Actual Other Receipts		\$1,270,320		\$4,116,313
Estimated Other Receipts		\$31,193		\$2,548,549
Variance From Estimate	OVER	\$1,239,127	OVER	\$1,567,764
Variance From Estimate	OVER	3972.40%	OVER	61.52%
Actual Prior Year		\$25,687		\$2,098,679
Total Fiscal Year 2022 Estimate				\$3,562,041
Percent Of Total Estimate Receive	ed			115.56%
Percent Of Budget Year Complete	d	11 n	nonths	91.67%

DESCRIPTION: This category consists of advances-in, transfers-in, notes received, other state sources, tuition, rent, sale of assets, and other miscellaneous revenues.

COMMENTS: Total receipts are trending higher than anticipated, specifically in relation to advances. I will need to further discuss this discrepancy with our forecast software representative.

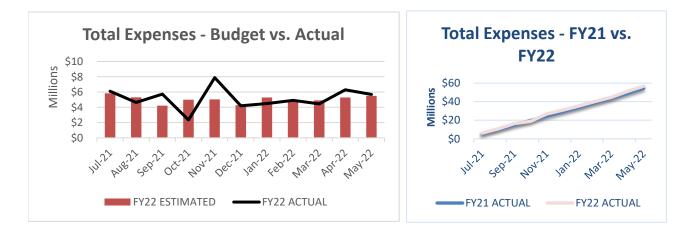


COMPARISON OF TOTAL EXPENDITURES May 31, 2022

		Monthly		Fiscal Year 2022 Year-to-Date
Actual Expenditures		\$5,689,900		\$56,729,907
Estimated Expenditures		\$5,498,051		\$55,546,895
Variance From Estimate	OVER	\$191,849	OVER	\$1,183,011
Variance From Estimate	OVER	3.49%	OVER	2.13%
Actual Prior Year		\$5,495,946		\$54,492,371
Total Fiscal Year 2022 Estima	ite			\$60,433,414
Percent Of Total Estimate Spe	ent			93.87%
Percent Of Budget Year Com	oleted	11	months	91.67%

DESCRIPTION: This category consists of all expenditures contained within this report.

COMMENTS: FYTD expenditures are trending slightly higher than the forecast, primarily related to advances. Month-to-date variances will typically be high because certain expenses (like license renewals, supplemental pays, etc.) occur during specific months only.

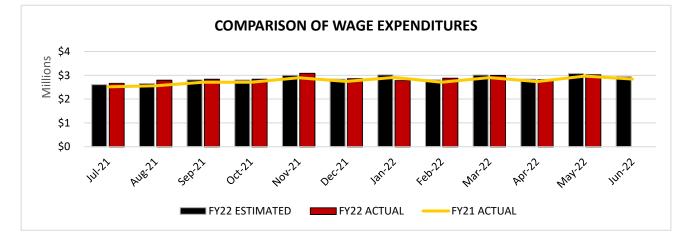


COMPARISON OF WAGE EXPENDITURES May 31, 2022

		Monthly		Fiscal Year 2022 Year-to-Date
Actual Wage Expenditures		\$3,024,067		\$31,523,485
Estimated Wage Expenditures		\$3,072,192		\$31,450,474
Variance From Estimate	UNDER	(\$48,124)	OVER	\$73,011
Variance From Estimate	UNDER	-1.57%	OVER	0.23%
Actual Prior Year		\$2,965,701		\$30,360,312
Total Fiscal Year 2022 Estimate				\$34,397,266
Percent Of Total Estimate Spent				91.65%
Percent Of Budget Year Complete	ed	11 n	nonths	91.67%
Percent of Wage Expenditures to Revenues				52.05%
Percent of Wage Expenditures to Total Expenditures				55.57%
Total Percent of Wages & Fringes	to Expenditur	es		77.94%

DESCRIPTION:

This category consists of regular wages, substitute wages, and supplementals, etc.



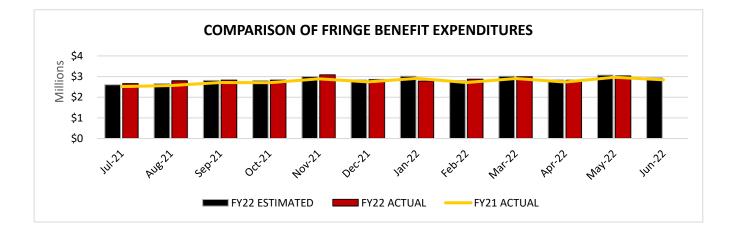
COMMENTS: FYTD expenditures are trending in line with the forecast.

COMPARISON OF FRINGE BENEFIT EXPENDITURES May 31, 2022

	-	Monthly		Fiscal Year 2022 Year-to-Date
Actual Fringe Benefit Expenditures		\$483,246		\$12,689,370
Estimated Fringe Benefit Expenditures		\$1,209,388		\$13,303,268
Variance From Estimate	UNDER	(\$726,142)	UNDER	(\$613,898)
Variance From Estimate	UNDER	-60.04%	UNDER	-4.61%
Actual Prior Year		\$1,083,872		\$11,604,139
Total Fiscal Year 2022 Estimate				\$14,512,655
Percent Of Total Estimate Spent				87.44%
Percent Of Budget Year Complete	d	11 r	nonths	91.67%
Percent of Fringe Benefits to Reve	nues			20.95%
Total Percent of Wages & Fringes				73.01%
Percent of Fringe Benefits to Total	Expenditures			22.37%
Total Percent of Wages & Fringes	to Expenditure:	5		77.94%

DESCRIPTION: This category consists of employee insurance programs, retirement, Medicare, etc.

COMMENTS: FYTD expenditures are trending less than the forecast related to a late payment of employee insurances.

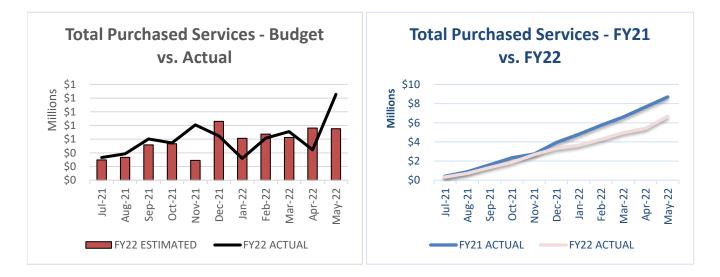


COMPARISON OF PURCHASED SERVICE EXPENDITURES May 31, 2022

		Monthly		Fiscal Year 2022 Year-to-Date
Actual Service Expenditures		\$1,255,325		\$6,664,956
Estimated Service Expenditures		\$753,529		\$6,256,706
Variance From Estimate	OVER	\$501,795	OVER	\$408,250
Variance From Estimate	OVER	66.59%	OVER	6.53%
Actual Prior Year		\$1,047,429		\$8,697,011
Total Fiscal Year 2022 Estimate				\$7,033,659
Percent Of Total Estimate Spent				94.76%
Percent Of Budget Year Completed		11	months	91.67%

DESCRIPTION: This category consists of contract services, utilities, lease purchase costs, repairs, etc.

COMMENTS: FYTD expenditures are trending slightly higher than the forecast. Due to the financial software conversion, we were delayed in closing the month, so we ran a check run as of May 31 that would normally be posted in June.

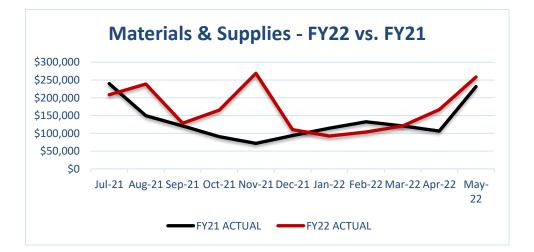


COMPARISON OF SUPPLIES & MATERIAL EXPENDITURES May 31, 2022

		Monthly		Fiscal Year 2022 Year-to-Date
Actual Material Expenditures		\$258,466		\$1,862,051
Estimated Material Expenditures		\$263,923		\$1,678,231
Variance From Estimate	UNDER	(\$5,458)	OVER	\$183,820
Variance From Estimate	UNDER	-2.07%	OVER	10.95%
		\$004.007		* 4 474 044
Actual Prior Year		\$231,367		\$1,471,214
Total Fiscal Year 2022 Estimate				\$1,823,337
Percent Of Total Estimate Spent				102.12%
Percent Of Budget Year Completed		11 г	months	91.67%

DESCRIPTION: This category consists of office supplies and instructional supplies.

COMMENTS: FYTD expenditures are trending slightly higher than the forecast. Due to the financial software conversion, we were delayed in closing the month, so we ran a check run as of May 31 that would normally be posted in June.

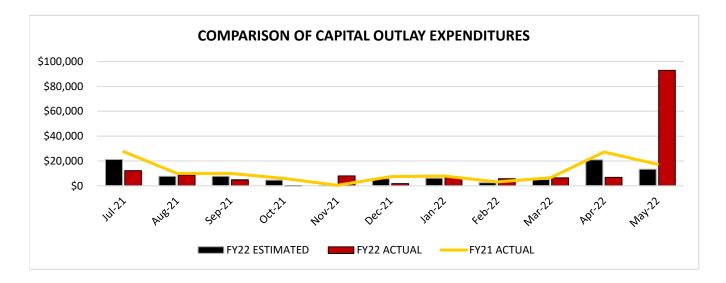


COMPARISON OF EQUIPMENT & CAPITAL EXPENDITURES May 31, 2022

		Mon	thly		Fiscal Year 2022 Year-to-Date
Actual Equipment Expenditures			\$92,852		\$152,982
Estimated Equipment Expenditures			\$13,239		\$94,505
Variance From Estimate	OVER		\$79,613	OVER	\$58,477
Variance From Estimate	OVER		601.34%	OVER	61.88%
Actual Prior Year			\$17,219		\$122,911
Total Fiscal Year 2022 Estimate					\$110,314
Percent Of Total Estimate Spent					138.68%
Percent Of Budget Year Completed			11 m	onths	91.67%

DESCRIPTION: This category consists of new and replacement equipment, and capital outlay.

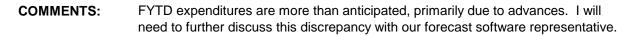
COMMENTS: Capital expenditures typically occur in specific months, based on need. We will continue to monitor this category and adjust the forecast as appropriate.

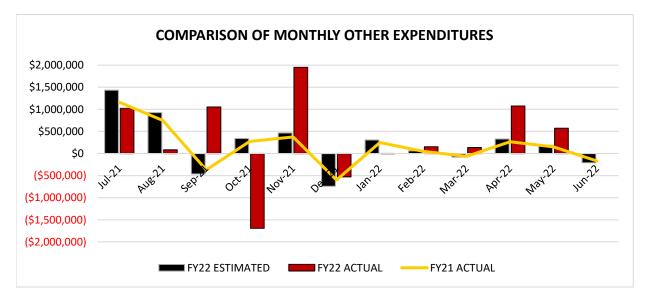


COMPARISON OF ALL OTHER EXPENDITURES May 31, 2022

		Monthly		Fiscal Year 2022 Year-to-Date
Actual Other Expenditures		\$575,944		\$3,837,063
Estimated Other Expenditures		\$185,780		\$2,763,712
Variance From Estimate	OVER	\$390,164	OVER	\$1,073,351
Variance From Estimate	OVER	210.01%	OVER	38.84%
Actual Prior Year		\$150,359		\$2,236,784
Total Fiscal Year 2022 Estimat	е			\$2,556,183
Percent Of Total Estimate Spen	nt			150.11%
Percent Of Budget Year Comp	leted	11	months	91.67%

DESCRIPTION: This category consists of advances, transfers, contingencies, auditor/treasurer fees, county board deductions, etc.





SECTION II

Cash Summary Report (all funds) Disbursement Summary Report Lebanon CSD Bank Reconciliation Report Lebanon CSD Payroll Reconciliation Report Lebanon CSD Investment Report Lebanon CSD Interest Earnings Report



Full Account Code	Description	Initial Cash	MTD Received	FYTD Received	MTD Expended	FYTD Expended	Fund Balance	Encumbrance	Unencumbered Balance
001-0000	General Fund	\$ 24,748,611.37	\$ 4,420,562.72	\$ 60,559,258.80	\$ 5,689,899.92	\$ 55,803,835.17	\$ 29,504,035.00	\$ 2,114,431.25	\$ 27,389,603.75
001-9204	GENERAL	0.00	0.00	0.00	0.00	0.00	0.00	0.00	0.00
001-9205	GENERAL	0.00	0.00	0.00	0.00	0.00	0.00	0.00	0.00
001-9408	FY08 CAREER TECH FUNDS	0.00	0.00	0.00	0.00	0.00	0.00	0.00	0.00
001-9409	FY 09 Career Tech Funds	0.00	0.00	0.00	0.00	0.00	0.00	0.00	0.00
001-9410	FY 10 Career Tech Funds	0.00	0.00	0.00	0.00	0.00	0.00	0.00	0.00
001-9411	FY 11 Career Tech Funds	0.00	0.00	0.00	0.00	0.00	0.00	0.00	0.00
001-9412	FY 12 Career Tech Funds	0.00	0.00	0.00	0.00	0.00	0.00	0.00	0.00
001-9413	FY13 Career Tech Funds	0.00	0.00	0.00	0.00	0.00	0.00	0.00	0.00
001-9414	FY14 Career Tech Funds	0.00	0.00	0.00	0.00	0.00	0.00	0.00	0.00
001-9415	FY15	0.00	0.00	0.00	0.00	0.00	0.00	0.00	0.00
001-9416	Career Tech Funds FY16	0.00	0.00	0.00	0.00	0.00	0.00	0.00	0.00
001-9417	CAREER TECH FUNDS FY 17	0.00	0.00	0.00	0.00	0.00	0.00	0.00	0.00
001-9418	CAREER TECH FUNDS FY 18	0.00	0.00	0.00	0.00	0.00	0.00	0.00	0.00
001-9419	Career Tech Funds FY 19	0.00	0.00	0.00	0.00	0.00	0.00	0.00	0.00
001-9420	CAREER TECH FUNDS FY 20	0.00	0.00	0.00	0.00	0.00	0.00	0.00	0.00
001-9421	CAREER TECH FUNDS FY 21	0.00	0.00	0.00	0.00	0.00	0.00	0.00	0.00
001-9800	Summer School	0.00	0.00	2,069.34	0.00	2,069.34	0.00	0.00	0.00
001-9802	Secondary Summer School	0.00	0.00	0.00	0.00	0.00	0.00	0.00	0.00
002-0000	Bond Retirement Fund	9,264,452.11	186,291.82	4,590,198.06	317,203.26	4,466,601.52	9,388,048.65	82.41	9,387,966.24
003-9008	Lebanon Athletic Facilities Improvements	44,744.85	5.27	36.04	0.00	0.00	44,780.89	0.00	44,780.89
003-9098	PERMANENT IMPROVEMENT	0.00	0.00	0.00	0.00	0.00	0.00	0.00	0.00
003-9099	Capital Projects Fund	1,565,272.50	70,844.11	1,872,940.93	464,505.91	1,874,904.06	1,563,309.37	669,451.41	893,857.96
004-9000	Building Fund	44,832.98	5.28	36.12	0.00	0.00	44,869.10	0.00	44,869.10
004-9001	Energy Conservation Fund	9,994.32	0.00	0.00	0.00	0.00	9,994.32	0.00	9,994.32
004-9002	2013 Building Fund LFI	(68,711.34)	0.00	0.00	0.00	22,933.89	(91,645.23)	34,572.17	(126,217.40)
004-9003	Building Fund/LFI Interest	568,725.79	0.00	51.18	0.00	515,487.23	53,289.74	99,443.76	(46,154.02)
006-0000	Cafeteria Fund	137,755.99	261,478.05	1,951,576.30	154,890.13	1,566,368.25	522,964.04	94,212.32	428,751.72
007-9000	Herb Gardner Expendable Trust Fund	0.00	0.00	0.00	0.00	0.00	0.00	0.00	0.00
007-9001	Turner/SFA/BHDP Scholarship Fund	0.00	0.00	0.00	0.00	0.00	0.00	0.00	0.00
007-9002	Coca-Cola Scholarship Fund	6.75	0.00	0.00	0.00	0.00	6.75	0.00	6.75
007-9003	Lebanon CSD Administration Scholarship Fund	393.22	181.06	2,167.53	1,500.00	1,500.00	1,060.75	0.00	1,060.75
007-9004	Lebanon Children's Fund - Linda Crisp Memoria	0.00	0.00	0.00	0.00	0.00	0.00	0.00	0.00
007-9005	Sears' Family At-Risk Student Fund	0.00	0.00	0.00	0.00	0.00	0.00	0.00	0.00
007-9006	Dennis Barr Jeffery Memorial Scholarship Fund	352.04	0.29	300.73	200.00	200.00	452.77	0.00	452.77
007-9007	Audrey Aileen Kite Scholarship Fund	142,636.08	94.86	267.10	5,000.00	5,000.00	137,903.18	0.00	137,903.18

LEBANON CITY SCHOOL DISTRICT

Full Account Code	Description	Initial Cash	MTD Received F	YTD Received	MTD Expended	FYTD Expended	Fund Balance	Encumbrance	Unencumbered Balance
007-9008	Bill Cseplo Memorial Fund	\$ 0.00	\$ 0.00	\$ 0.00	\$ 0.00	\$ 0.00	\$ 0.00	\$ 0.00	\$ 0.00
007-9009	Jarod Bennett Memorial Fund	507.91	0.23	0.62	0.00	0.00	508.53	0.00	508.53
007-9010	Warren County Art League Scholarship Fund	0.00	0.00	0.00	0.00	0.00	0.00	0.00	0.00
007-9011	Lebanon BOE Trust Fund	0.00	0.00	0.00	0.00	0.00	0.00	0.00	0.00
007-9012	World Affairs Scholarship Fund	0.00	0.00	0.00	0.00	0.00	0.00	0.00	0.00
007-9013	Donald L. Palmer Scholarship Fund	8,398.60	3.75	10.64	500.00	500.00	7,909.24	0.00	7,909.24
007-9014	Jerry Michael Scholarship	0.65	0.00	0.00	0.00	0.00	0.65	0.00	0.65
007-9015	Al Russell Memorial Scholarship Trust Fund	12.91	0.00	0.00	0.00	0.00	12.91	0.00	12.91
007-9016	Unclaimed Monies Fund	0.00	0.00	0.00	0.00	0.00	0.00	0.00	0.00
007-9017	Diversity and Achievement Scholarship	114.69	10,000.05	10,000.18	10,000.00	10,000.00	114.87	0.00	114.87
007-9018	Carolyn Lambert Scholarship	2.70	0.00	0.00	0.00	0.00	2.70	0.00	2.70
007-9019	Gloria Taylor Memorial Scholarship	10,800.44	5.27	1,014.83	1,000.00	1,000.00	10,815.27	0.00	10,815.27
007-9100	Molly McCool Memorial Scholarship Fund	202.26	0.09	0.26	0.00	0.00	202.52	0.00	202.52
007-9101	Rosalee Satchell/Domino's Pizza Scholar. Fund	8,311.71	5.53	16.08	500.00	500.00	7,827.79	0.00	7,827.79
007-9193	Anonymous Local LHS Science Trust Fund	0.00	0.00	0.00	0.00	0.00	0.00	0.00	0.00
007-9194	SPECIAL TRUST	0.00	0.00	0.00	0.00	0.00	0.00	0.00	0.00
008-0000	Louisa Jurey Wright Scholarship Fund	15,447.29	3.53	5.38	400.00	400.00	15,052.67	0.00	15,052.67
008-9000	Herbert R. Gardner Scholarship Fund	0.00	0.00	0.00	0.00	0.00	0.00	0.00	0.00
008-9001	Michael Rourke Scholarship Fund	3,334.09	2.86	7.97	0.00	0.00	3,342.06	0.00	3,342.06
008-9002	Friends of Academics Scholarship Fund	100,881.03	761.97	1,631.52	2,500.00	2,500.00	100,012.55	0.00	100,012.55
008-9003	Al Russell Memorial Baseball Scholarship Fund	0.00	0.00	0.00	0.00	0.00	0.00	0.00	0.00
008-9004	Ron LeFeber Memorial Scholarship Fund	7,771.12	6.88	269.03	1,000.00	1,000.00	7,040.15	0.00	7,040.15
009-9003	Louisa Wright USS Fund	0.00	0.00	0.00	0.00	0.00	0.00	0.00	0.00
009-9004	LJHS USS Fund	11,009.11	2,738.90	33,720.76	1,360.85	38,319.00	6,410.87	3,543.22	2,867.65
009-9005	LHS USS Fund	111,213.87	32,826.51	285,968.05	71,070.04	247,261.17	149,920.75	24,509.30	125,411.45
009-9006	Bowman USS Fund	61.50	3,140.61	46,204.68	3,135.32	46,210.89	55.29	50.00	5.29
009-9007	Berry USS Fund	6,281.58	2,821.85	26,535.20	1,108.35	28,938.51	3,878.27	360.00	3,518.27
009-9008	Donovan USS Fund	15,983.92	2,967.25	24,262.00	84.23	18,031.45	22,214.47	102.78	22,111.69
009-9009	Art USS Fund	428.81	10,503.82	45,992.80	25,230.43	42,429.11	3,992.50	3,682.67	309.83
009-9010	Math Grades 6-8 USS	0.00	117,854.21	252,713.15	117,854.21	252,713.15	0.00	0.00	0.00
009-9011	Virtual Learning Supplies	4,425.00	616.15	2,218.10	0.00	0.00	6,643.10	0.00	6,643.10
010-9000	Classroom Facilities Project State Share	(34,118.60)	0.00	0.00	0.00	4,932.94	(39,051.54)	345,007.33	(384,058.87)

Full Account Code	Description	Initial Cash	MTD Received	FYTD Received	MTD Expended	FYTD Expended	Fund Balance	Encumbrance	Unencumbered Balance
010-9001	Classroom Facilities Project Local Share	\$ 155,508.85	\$ 0.00	\$ 0.00	\$ 0.00	\$ 2,724.52	\$ 152,784.33	\$ 191,481.00	\$ (38,696.67)
010-9900	Classroom Facilities State Share/Interest	332,471.04	0.00	51.18	0.00	0.00	332,522.22	0.00	332,522.22
010-9901	Classroom Facilities Local Share/Interest	623,964.85	2,171.72	77,587.29	0.00	0.00	701,552.14	0.00	701,552.14
011-9004	LEAP Program Fund	0.00	0.00	0.00	0.00	0.00	0.00	0.00	0.00
012-9004	ADULT EDUCATION	0.00	0.00	0.00	0.00	0.00	0.00	0.00	0.00
014-9008	ROTARY-INTERNAL SERVICES	0.00	0.00	0.00	0.00	0.00	0.00	0.00	0.00
014-9009	ROTARY-INTERNAL SERVICES	0.00	0.00	0.00	0.00	0.00	0.00	0.00	0.00
014-9010	ROTARY-INTERNAL SERVICES	0.00	0.00	0.00	0.00	0.00	0.00	0.00	0.00
014-9011	ROTARY-INTERNAL SERVICES	0.00	0.00	0.00	0.00	0.00	0.00	0.00	0.00
014-9012	ROTARY-INTERNAL SERVICES	0.00	0.00	0.00	0.00	0.00	0.00	0.00	0.00
014-9013	ROTARY-INTERNAL SERVICES	0.00	0.00	0.00	0.00	0.00	0.00	0.00	0.00
014-9014	ROTARY-INTERNAL SERVICES	0.00	0.00	0.00	0.00	0.00	0.00	0.00	0.00
014-9015	ROTARY-INTERNAL SERVICES	0.00	0.00	0.00	0.00	0.00	0.00	0.00	0.00
014-9093	Rotary Fund	0.00	0.00	0.00	0.00	0.00	0.00	0.00	0.00
014-9103	Fitness Lease Fund	0.00	0.00	0.00	0.00	0.00	0.00	0.00	0.00
018-9000	LJHS Neediest Kids of All	890.80	0.00	400.00	0.00	0.00	1,290.80	400.00	890.80
018-9001	Bowman Needist Kids of All Fund	209.16	0.00	1,500.00	0.00	1,482.07	227.09	216.88	10.21
018-9002	LJHS Bookstore	4,019.14	138.89	3,166.16	0.00	882.02	6,303.28	0.00	6,303.28
018-9003	Donovan Neediest Kids of All Fund	584.16	0.00	2,000.00	0.00	1,803.11	781.05	197.47	583.58
018-9004	Lousia Wright Neediest Kids of All Fund	0.00	0.00	0.00	0.00	0.00	0.00	0.00	0.00
018-9005	Berry Neediest Kids of All Fund	265.82	0.00	1,000.00	525.68	1,094.89	170.93	127.39	43.54
018-9006	Berry Teacher's Lounge Fund	0.00	0.00	0.00	0.00	0.00	0.00	0.00	0.00
018-9007	LJHS Teacher's Lounge Fund	637.13	0.00	452.23	0.00	137.48	951.88	312.52	639.36
018-9008	Art To Remember	7.07	0.00	0.00	0.00	0.00	7.07	0.00	7.07
018-9009	LHS Media Center Fund	0.00	0.00	0.00	0.00	0.00	0.00	0.00	0.00
018-9010	Transportation Department's Lounge Fund	306.73	0.00	235.94	180.00	180.00	362.67	0.00	362.67
018-9011	Donovan Media Center Fund	11,245.47	0.00	7,990.30	0.00	7,989.09	11,246.68	0.00	11,246.68
018-9012	Curriculum Professional Development Fund	0.00	0.00	0.00	0.00	0.00	0.00	0.00	0.00
018-9013	Bowman Media Center Fund	10,692.42	0.00	6,689.80	0.00	6,025.29	11,356.93	114.65	11,242.28
018-9014	Lousia Wright Media Center Fund	0.00	0.00	0.00	0.00	0.00	0.00	0.00	0.00
018-9015	LJHS Building Fund	28,760.37	0.00	5,994.42	5,250.40	12,487.14	22,267.65	2,862.51	19,405.14
018-9016	Camp Joy Fund (Berry)	10,653.75	60.00	420.00	0.00	2,000.00	9,073.75	0.00	9,073.75
018-9017	PUBLIC SCHOOL SUPPORT	0.00	0.00	0.00	0.00	0.00	0.00	7.46	(7.46)
018-9018	Louisa Wright Building Fund	0.00	0.00	0.00	0.00	0.00	0.00	0.00	0.00
018-9019	Donovan Building Fund	17,529.36	1,024.48	30,620.15	348.76	36,207.13	11,942.38	808.34	11,134.04
018-9020	Muse Machine Fund	0.00	0.00	0.00	0.00	0.00	0.00	0.00	0.00

Full Account Code	Description	Initial Cash	MTD Received	FYTD Received	MTD Expended	FYTD Expended	Fund Balance	Encumbrance	Unencumbered Balance
018-9021	Bowman Building Fund	\$ 27,182.65	\$ 1,753.68	\$ 45,203.17	\$ 750.00	\$ 44,220.39	\$ 28,165.43	\$ 563.66	\$ 27,601.77
018-9022	PUBLIC SCHOOL SUPPORT	0.00	0.00	0.00	0.00	0.00	0.00	0.00	0.00
018-9023	Berry Building Fund	16,421.00	754.67	21,465.44	992.22	15,109.67	22,776.77	739.56	22,037.21
018-9024	LHS Building Fund	15,314.96	2,948.45	10,284.90	1,432.49	7,738.75	17,861.11	1,579.21	16,281.90
018-9025	LHS Bridges Fund	0.00	74.08	1,338.16	74.08	1,338.16	0.00	0.00	0.00
018-9026	PUBLIC SCHOOL SUPPORT	0.00	0.00	0.00	0.00	0.00	0.00	0.00	0.00
018-9027	LJHS Media Center Fund	3,006.83	0.00	2,112.01	0.00	2,112.01	3,006.83	0.00	3,006.83
018-9028	Berry Media Center Fund	2,451.80	0.00	14,125.85	6,413.42	13,505.13	3,072.52	0.00	3,072.52
019-9000	OTHER GRANT	0.00	0.00	0.00	0.00	0.00	0.00	0.00	0.00
019-9001	LJHS Partners in Education Fund FY 2000	0.00	0.00	0.00	0.00	0.00	0.00	0.00	0.00
019-9002	Making Middle Schools Work Grant	315.00	0.00	0.00	0.00	0.00	315.00	0.00	315.00
019-9003	Greater Cincy Foundation Grant Learning Links	0.00	0.00	1,231.00	1,170.00	1,170.00	61.00	0.00	61.00
019-9004	Action for Healthy Kids Grant (Frank)	0.00	0.00	0.00	0.00	0.00	0.00	0.00	0.00
019-9005	Greater Cincy Foundation Grant Learning Links	12.18	0.00	0.00	0.00	0.00	12.18	0.00	12.18
019-9006	Warren County Board of Dev Disabilites Grant	0.00	0.00	49,484.00	8,797.09	40,380.77	9,103.23	0.00	9,103.23
019-9007	Greater Cincy Foundation Grant Learning Links	0.00	0.00	0.00	0.00	0.00	0.00	0.00	0.00
019-9008	Donovan Economics Program Fund	107.24	0.00	0.00	0.00	0.00	107.24	0.00	107.24
019-9009	Believe in Ohio Grant	0.00	0.00	0.00	0.00	0.00	0.00	0.00	0.00
019-9010	Action for Healthy Kids (Frank)	2.33	0.00	0.00	0.00	0.00	2.33	0.00	2.33
019-9011	LEARNING LINKS GRANT- Sensory Breaks Bow -John	3.52	0.00	0.00	0.00	0.00	3.52	0.00	3.52
019-9012	Building Healthy Students,etc. Mini Grant	0.00	0.00	0.00	0.00	0.00	0.00	0.00	0.00
019-9013	Marth Holden Jennings Grant - McAndrews	4,811.25	0.00	0.00	0.00	0.00	4,811.25	0.00	4,811.25
019-9014	Morning Movers Grant	73.33	0.00	0.00	0.00	0.00	73.33	0.00	73.33
019-9015	Lowe's Toolbox for Education Grant - Bowman	0.00	0.00	0.00	0.00	0.00	0.00	0.00	0.00
019-9016	FUSE Grant - Donovan	199.62	0.00	4,000.00	2,801.75	4,196.75	2.87	0.00	2.87
019-9017	Making Middle Schools Work Grant	0.00	0.00	0.00	0.00	0.00	0.00	0.00	0.00
019-9018	Learning Links Grant - A Day with Farm Animal	0.00	0.00	0.00	0.00	0.00	0.00	0.00	0.00
019-9019	Virginia Hamilton Grant	6.06	0.00	0.00	0.00	0.00	6.06	0.00	6.06
019-9020	LEARNING LINKS GRANT - SENSORY BREAKS LHS	12.21	0.00	0.00	0.00	0.00	12.21	0.00	12.21
019-9021	Learning Links Grant-RTI Lending Closet Mashe	3.21	0.00	0.00	0.00	0.00	3.21	0.00	3.21
019-9022	Hope Squad, Suicide Prevention	283.39	0.00	0.00	0.00	0.00	283.39	0.00	283.39

Mini Grant 019-9025 CARE Project Grant 6,100.34 3,232.87 12,317.14 3,232.87 18,417.48 0.00	Balance 00 \$ 0.00 00 0.40 00 0.00 00 0.00 00 625.03 00 72.59
Berry 019-9024 Library and Svcs Tech Cares Act 0.40 0.00 0.00 0.00 0.00 0.40 0.40 019-9025 CARE Project Grant 6,100.34 3,232.87 12,317.14 3,232.87 18,417.48 0.00 0.00	00 0.40 00 0.00 00 0.00 00 625.03
019-9024 Library and Svcs Tech Cares Act 0.40 0.00 0.00 0.00 0.40 0.40 019-9025 CARE Project Grant 6,100.34 3,232.87 12,317.14 3,232.87 18,417.48 0.00 0.00	000.00000.0000625.03
019-9025 CARE Project Grant 6,100.34 3,232.87 12,317.14 3,232.87 18,417.48 0.00	00 0.00 00 625.03
	00 625.03
019-9026 Port Authority Career Tech Grant 0.00 27,707.35 83,270.77 33,882.35 83,270.77 0.00 0	
019-9027 High Schools That Work Mini 923.29 0.00 0.00 0.00 298.26 625.03 Grant - LJHS	00 72.59
5	
	00.00
019-9107 OTHER GRANT 0.00 0.00 0.00 0.00 0.00 0.00 0.00	0.00
019-9200 OTHER GRANT 0.00 0.00 0.00 0.00 0.00 0.00 0.00	00.00
019-9202 OTHER GRANT 0.00 0.00 0.00 0.00 0.00 0.00 0.00	0.00
019-9205 Donovan Best Practices Fund 0.00	00.00
022-9000 Volleyball Tournament Fund 0.00 146.36 4,492.72 146.36 4,492.72 0.00	0.00
022-9001 Boys Soccer Tournament Fund 0.00 0.00 300.00 0.00 263.64 36.36	00 36.36
022-9002 Girls Soccer Tournament Fund 0.00 248.24 1,271.48 248.24 1,271.48 0.00	00.00
022-9003 Girls Basketball Tournament 0.00 0.00 0.00 0.00 0.00 0.00 0.00 0.	00 0.00
022-9004 Wrestling Tournament Fund 759.83 0.00 5,081.36 0.00 5,008.55 832.64 20	00 632.64
022-9005 Baseball Tournament Fund 219.00 260.00 260.00 0.00 219.00 260.0	0.00
022-9006 Softball Tournament Fund 0.00 780.00 1,277.83 0.00 497.83 780.00 780.0	0.00
022-9007 Football Tournament Fund 0.00 <	0.00
022-9008 Girls Lacrosse Tournament Fund 0.00 0.00 212.77 0.00 212.77 0.00	0.00
022-9009 Track Tournament Fund 0.00 2,600.00 2,600.00 0.00 0.00 2,600.00 2,600	0.00
024-9094 Employee Self Insurance Fund 0.00	00.00
034-0000 Classroom Facilities Maintenance 1,210,431.77 2,444.79 452,767.13 4,642.47 713,063.47 950,135.43 634,05 .5 Mill	48 316,083.95
200-9000 Junior Council on World Affairs 1,339.06 0.00 0.00 0.00 0.00 1,339.06 0.00 Fund	00 1,339.06
200-9001 LHS Art Club Fund 164.94 0.00 0.00 0.00 0.00 164.94	00 164.94
200-9002 LHS Class of 2014 6,070.27 0.00 0.00 0.00 0.00 6,070.27	6,070.27
200-9003 LHS Drama Club Fund 9,506.55 0.00 0.00 0.00 9,506.55	9,506.55
200-9004 LHS French Club Fund 362.22 0.00 0.00 0.00 362.22	00 362.22
200-9005 LHS Spanish Club Fund 748.08 0.00 0.00 0.00 748.08	00 748.08
200-9006 FCCLA Fund 3,262.99 0.00 0.00 0.00 3,262.99	00 3,262.99
200-9007 FBLA Fund 1,288.11 796.00 4,571.00 0.00 3,936.00 1,923.11 34	
200-9008 National Honor Society Fund 3,850.27 1,485.55 3,153.55 13.55 2,631.15 4,372.67 389	01 3,983.66
	00.00
	00 121.64
	00 1,180.67
	00 12,852.05

Full Account Code	Description	Initial Cash	MTD Received	FYTD Received	MTD Expended	FYTD Expended	Fund Balance	Encumbrance	Unencumbered Balance
200-9013	LJHS Student Council Fund	\$ 9,002.66	\$ 0.00	\$ 0.00	\$ 0.00	\$ 694.81	\$ 8,307.85	\$ 1,350.20	\$ 6,957.65
200-9014	LHS Class of 2019	1,407.81	0.00	0.00	0.00	0.00	1,407.81	0.00	1,407.81
200-9015	Orchestra Fund	0.00	3,958.91	8,857.32	6,133.56	8,845.32	12.00	0.00	12.00
200-9016	LHS Student Council Fund	10,019.24	0.00	39,043.00	4,899.16	33,356.64	15,705.60	200.00	15,505.60
200-9017	LJHS Warrior Pride Yearbook Fund	14,283.33	880.00	880.00	0.00	173.70	14,989.63	0.00	14,989.63
200-9018	Lebanon Robotics	2,004.53	0.00	0.00	0.00	0.00	2,004.53	0.00	2,004.53
200-9019	LHS Class of 2016	7,525.10	0.00	0.00	0.00	0.00	7,525.10	0.00	7,525.10
200-9020	LHS Class of 2015	3,111.97	0.00	0.00	0.00	0.00	3,111.97	0.00	3,111.97
200-9021	LHS CLASS OF 2017	3,581.43	0.00	0.00	0.00	0.00	3,581.43	0.00	3,581.43
200-9022	LHS Class of 2004 Fund	0.00	0.00	0.00	0.00	0.00	0.00	0.00	0.00
200-9023	LHS Class of 2005 Fund	0.00	0.00	0.00	0.00	0.00	0.00	0.00	0.00
200-9024	Unified for Uganda	0.00	0.00	0.00	0.00	0.00	0.00	0.00	0.00
200-9025	Key Club	1,462.77	0.00	320.00	0.00	280.00	1,502.77	0.00	1,502.77
200-9026	LHS Class of 2008 Fund	1,044.09	0.00	0.00	0.00	0.00	1,044.09	0.00	1,044.09
200-9027	LHS Outdoor Adventure Club	1,900.62	0.00	0.00	0.00	0.00	1,900.62	0.00	1,900.62
200-9028	LHS Class of 2010	615.12	0.00	0.00	0.00	0.00	615.12	0.00	615.12
200-9029	LHS Yearbook Fund	21,594.19	200.00	13,150.00	288.90	5,048.40	29,695.79	7,829.30	21,866.49
200-9030	LJHS Times for Teens Newspaper	1,973.38	0.00	0.00	94.79	138.89	1,834.49	455.90	1,378.59
200-9031	LHS CLASS OF 2020	1,085.08	106.62	106.62	0.00	790.00	401.70	0.00	401.70
200-9032	LHS Ecology Club Fund	307.22	0.00	86.00	0.00	0.00	393.22	0.00	393.22
200-9033	LHS Science Olympiad Fund	69.54	123.46	383.92	123.46	453.46	0.00	0.00	0.00
200-9034	LHS Class of 2018	2,401.71	0.00	0.00	0.00	0.00	2,401.71	0.00	2,401.71
200-9035	LJHS Drama Club	26,804.99	0.00	7,449.00	1,130.50	5,605.70	28,648.29	0.00	28,648.29
200-9036	LHS Class of 2011	0.00	0.00	0.00	0.00	0.00	0.00	0.00	0.00
200-9037	LJHS Renaissance Academic Success Fund	538.73	239.61	1,156.58	533.09	1,542.45	152.86	152.86	0.00
200-9038	LHS Intramurals Fund	210.27	0.00	0.00	0.00	0.00	210.27	0.00	210.27
200-9039	LHS Diversity Club "Interact"	0.00	0.00	0.00	0.00	0.00	0.00	0.00	0.00
200-9040	Daylight Prom	2,026.77	0.00	0.00	0.00	0.00	2,026.77	870.00	1,156.77
200-9041	LHS CLASS OF 2012	145.90	0.00	0.00	0.00	0.00	145.90	0.00	145.90
200-9042	LHS Class of 2021	0.00	0.00	0.00	0.00	0.00	0.00	0.00	0.00
200-9043	LHS CLASS OF 2013	879.46	0.00	0.00	0.00	0.00	879.46	0.00	879.46
200-9044	Donovan Student Council	363.63	0.00	0.00	0.00	0.00	363.63	0.00	363.63
200-9045	LJHS Science Club	709.22	0.00	0.00	0.00	0.00	709.22	0.00	709.22
200-9046	LHS Gender Sexuality Alliance (GSA)	887.10	0.00	0.00	0.00	0.00	887.10	0.00	887.10
200-9047	LJHS Builder's Club	22.50	0.00	0.00	0.00	0.00	22.50	0.00	22.50
200-9048	LHS Class of 2022	3,139.59	(11,310.00)	40,088.75	819.75	34,696.40	8,531.94	0.00	8,531.94
200-9049	LHS Geology Club	0.00	0.00	0.00	0.00	0.00	0.00	0.00	0.00
200-9050	LJHS Pop Culture Club	247.86	0.00	0.00	0.00	0.00	247.86	0.00	247.86
200-9051	LHS Beverage Cart	472.81	27.19	54.38	27.19	27.19	500.00	500.00	0.00

Full Account Code	Description	Initial Cash	MTD Received	FYTD Received	MTD Expended	FYTD Expended	Fund Balance	Encumbrance	Unencumbered Balance
200-9052	LHS Class of 2023	\$ 1,157.58	\$ 0.00	\$ 2,904.75	\$ 0.00	\$ 768.55	\$ 3,293.78	\$ 0.00	\$ 3,293.78
200-9053	LHS Lebanon Leos Club	0.00	0.00	0.00	0.00	0.00	0.00	0.00	0.00
200-9054	LHS Hope Squad	0.00	0.00	2,266.33	0.00	571.79	1,694.54	0.00	1,694.54
200-9055	LJHS WarZone	1,381.00	0.00	1,259.00	0.00	1,727.31	912.69	0.00	912.69
200-9056	LHS Class of 2024	428.60	735.00	935.00	0.00	314.93	1,048.67	0.00	1,048.67
200-9057	LHS CLASS OF 2025	0.00	0.00	2,012.56	0.00	204.00	1,808.56	0.00	1,808.56
200-9058	Berry Student Council	0.00	0.00	1,876.44	0.00	699.44	1,177.00	0.00	1,177.00
200-9216	Mid-Miami Quiz League Fund	0.00	0.00	0.00	0.00	0.00	0.00	0.00	0.00
300-9401	LHS Winter Guard	0.00	5,883.65	17,578.30	5,883.65	17,278.30	300.00	300.00	0.00
300-9402	LJHS Winter Guard	0.00	4,233.98	11,408.46	4,233.98	8,968.71	2,439.75	2,439.75	0.00
300-9403	Intermediate Winter Guard	0.00	1,000.00	2,400.00	0.00	752.73	1,647.27	300.00	1,347.27
300-9404	LHS Drumline	0.00	16,900.93	39,476.91	18,050.93	39,476.91	0.00	0.00	0.00
300-9405	LJHS Drumline	0.00	871.37	1,862.74	871.37	1,862.74	0.00	0.00	0.00
300-9500	LHS Athletic Department	6,050.52	22,964.72	420,951.74	39,509.01	400,748.38	26,253.88	26,029.70	224.18
300-9501	LHS Cheerleading Fund	0.00	0.00	0.00	0.00	0.00	0.00	0.00	0.00
300-9502	LHS Boys Basketball Coaches Fund	0.00	0.00	0.00	0.00	0.00	0.00	0.00	0.00
300-9503	LHS Boys Football Fund	0.00	0.00	0.00	0.00	0.00	0.00	0.00	0.00
300-9504	LHS Track Coaches Fund	0.00	0.00	0.00	0.00	0.00	0.00	0.00	0.00
300-9505	LHS Captain's Council	727.18	2,712.18	5,539.36	2,712.18	6,266.54	0.00	0.00	0.00
300-9506	Boys Club Volleyball	0.00	0.00	4,905.00	0.00	2,035.20	2,869.80	0.00	2,869.80
300-9507	DISTRICT MANAGED ACTIVITY	0.00	0.00	0.00	0.00	0.00	0.00	0.00	0.00
300-9508	LHS Volleyball Coaches Fund	0.00	0.00	0.00	0.00	0.00	0.00	0.00	0.00
300-9509	DISTRICT MANAGED ACTIVITY	0.00	0.00	0.00	0.00	0.00	0.00	0.00	0.00
300-9510	LHS Girls Tennis Coaches Fund	0.00	0.00	0.00	0.00	0.00	0.00	0.00	0.00
300-9511	DISTRICT MANAGED ACTIVITY	0.00	0.00	0.00	0.00	0.00	0.00	0.00	0.00
300-9512	LHS Girls Basketball Coaches Fund	0.00	0.00	0.00	0.00	0.00	0.00	0.00	0.00
300-9514	LJHS Athletic Department Fund	11,257.14	696.00	33,571.50	147.36	26,679.90	18,148.74	6,177.00	11,971.74
300-9515	LJHS Athletic Concessions	5,603.68	700.00	5,982.51	234.05	10,440.24	1,145.95	680.00	465.95
300-9990	Girls Basketball Tournament Fund	0.00	0.00	0.00	0.00	0.00	0.00	0.00	0.00
300-9991	Wrestling Tournament Fund	0.00	0.00	0.00	0.00	0.00	0.00	0.00	0.00
300-9992	SOFTBALL TOURNAMENT FUND	0.00	0.00	0.00	0.00	0.00	0.00	0.00	0.00
300-9993	LHS Baseball Team - Historical Society	2,104.40	0.00	16,367.31	840.00	10,662.58	7,809.13	1,000.00	6,809.13
300-9999	LCSD Athletic Tournaments Fund	0.00	0.00	0.00	0.00	0.00	0.00	0.00	0.00
401-9007	St. Francis Auxiliary Services Fund FY 2007	0.00	0.00	0.00	0.00	0.00	0.00	0.00	0.00
401-9008	St. Francis Auxiliary Services Fund FY 08	0.00	0.00	0.00	0.00	0.00	0.00	0.00	0.00
401-9009	St. Francis Auxiliary Services Fund FY 09	0.00	0.00	0.00	0.00	0.00	0.00	0.00	0.00

Full Account Code	Description	Initial Cash	MTD Received	FYTD Received	MTD Expended	FYTD Expended	Fund Balance	Encumbrance	Unencumbered Balance
401-9010	St. Francis Auxilary Services FY 10	\$ 0.00	\$ 0.00	\$ 0.00	\$ 0.00	\$ 0.00	\$ 0.00	\$ 0.00	\$ 0.00
401-9011	St. Francis Auxiliary Services FY	0.00	0.00	0.00	0.00	0.00	0.00	0.00	0.00
401-9012	St. Francis Auxiliary Services FY 12	0.00	0.00	0.00	0.00	0.00	0.00	0.00	0.00
401-9013	St. Francis Auxiliary Services FY	0.00	0.00	0.00	0.00	0.00	0.00	0.00	0.00
401-9014	St. Francis Auxiliary Services FY 14	0.00	0.00	0.00	0.00	0.00	0.00	0.00	0.00
401-9015	St. Francis Auxiliary Services FY 15	0.00	0.00	0.00	0.00	0.00	0.00	0.00	0.00
401-9016	St. Francis Auxiliary Services FY 16	0.00	0.00	0.00	0.00	0.00	0.00	0.00	0.00
401-9017	ST. FRANCIS AUXILIARY SERVICES FY 17	0.00	0.00	0.00	0.00	0.00	0.00	0.00	0.00
401-9018	ST. FRANCIS AUXILIARY SERVICES FY 18	0.00	0.00	0.00	0.00	0.00	0.00	0.00	0.00
401-9019	ST. FRANCIS AUXILIARY SERVICES FY 19	0.00	0.00	0.00	0.00	0.00	0.00	0.00	0.00
401-9020	ST. FRANCIS AUXILIARY SERVICES FY 20	0.00	0.00	0.00	0.00	0.00	0.00	0.00	0.00
401-9021	St. Francis Auxiliary Services FY 21	41,561.76	0.00	0.00	0.00	41,561.76	0.00	0.00	0.00
401-9022	ST. Francis Auxiliary Services FY 22	3.25	11.69	144,943.59	32,511.15	78,033.26	66,913.58	4,433.31	62,480.27
401-9108	AUXILIARY SERVICES	0.00	0.00	0.00	0.00	0.00	0.00	0.00	0.00
401-9109	AUXILIARY SERVICES	0.00	0.00	0.00	0.00	0.00	0.00	0.00	0.00
401-9110	AUXILIARY SERVICES	0.00	0.00	0.00	0.00	0.00	0.00	0.00	0.00
401-9111	Lebanon United Methodist Kindergarten FY 11	0.00	0.00	0.00	0.00	0.00	0.00	0.00	0.00
401-9112	AUXILIARY SERVICES	0.00	0.00	0.00	0.00	0.00	0.00	0.00	0.00
401-9113	AUXILIARY SERVICES	0.00	0.00	0.00	0.00	0.00	0.00	0.00	0.00
401-9114	Lebanon United Methodist Kindergarten FY 14	0.00	0.00	0.00	0.00	0.00	0.00	0.00	0.00
401-9115	Lebanon United Methodist Kindergarten FY 15	0.00	0.00	0.00	0.00	0.00	0.00	0.00	0.00
401-9116	Lebanon United Methodist Kindergarten FY 16	0.00	0.00	0.00	0.00	0.00	0.00	0.00	0.00
401-9117	LEBANON UNITED METHODIST KINDERGARTEN FY 17	0.00	0.00	0.00	0.00	0.00	0.00	0.00	0.00
401-9118	LEBANON UNITED METHODIST PRESCHOOL/KIND FY 18	0.00	0.00	0.00	0.00	0.00	0.00	0.00	0.00
401-9119	LEBANON UNITED METHODIST PRESCHOOL/KIND FY 19	0.00	0.00	0.00	0.00	0.00	0.00	0.00	0.00
401-9120	LEBANON UNITED METHODIST KINDERGARTEN FY 20	743.36	0.00	0.00	0.00	743.36	0.00	0.00	0.00
401-9121	LEBANON UNITED METHODIST	8,035.78	0.00	0.00	0.00	8,035.78	0.00	0.00	0.00

Full Account Code	Description	Initial Cash	MTD Received	FYTD Received	MTD Expended	FYTD Expended	Fund Balance	Encumbrance	Unencumbered Balance
	KINDERGARTEN FY 21								
401-9122	Lebanon United Methodist Kindergarten FY 22	\$ 0.00	\$ 1.73	\$ 16,725.21	\$ 139.24	\$ 2,119.44	\$ 14,605.77	\$ 100.00	\$ 14,505.77
401-9207	Lebanon Christian Auxiliary Serv. Fund FY2007	0.00	0.00	0.00	0.00	0.00	0.00	0.00	0.00
401-9208	Lebanon Christian Auxiliary Serv. FY 08	0.00	0.00	0.00	0.00	0.00	0.00	0.00	0.00
401-9209	Lebanon Christian Auxiliary Services FY 09	0.00	0.00	0.00	0.00	0.00	0.00	0.00	0.00
401-9210	Lebanon Christian Auxiliary Services FY 10	0.00	0.00	0.00	0.00	0.00	0.00	0.00	0.00
401-9211	Lebanon Christian Auxiliary Services FY 11	0.00	0.00	0.00	0.00	0.00	0.00	0.00	0.00
401-9212	Lebanon Christian Auxiliary Services FY 12	0.00	0.00	0.00	0.00	0.00	0.00	0.00	0.00
401-9213	Lebanon Christian Auxiliary Services FY 13	0.00	0.00	0.00	0.00	0.00	0.00	0.00	0.00
401-9214	Lebanon Christian Auxiliary Services FY 14	0.00	0.00	0.00	0.00	0.00	0.00	0.00	0.00
401-9215	Lebanon Christian Auxiliary Services FY 15	0.00	0.00	0.00	0.00	0.00	0.00	0.00	0.00
401-9216	Lebanon Christian Auxiliary Services FY 16	0.00	0.00	0.00	0.00	0.00	0.00	0.00	0.00
401-9217	LEBANON CHRISTIAN AUXILIARY SERVICES FY 17	0.00	0.00	0.00	0.00	0.00	0.00	0.00	0.00
401-9218	LEBANON CHRISTIAN AUXILIARY SERVICES FY 18	0.00	0.00	0.00	0.00	0.00	0.00	0.00	0.00
401-9219	LEBANON CHRISTIAN AUXILIARY SERVICES FY 19	0.00	0.00	0.00	0.00	0.00	0.00	0.00	0.00
401-9220	LEBANON CHRISTIAN AUXILIARY SERVICES FY 20	2,500.00	0.00	0.00	0.00	2,500.00	0.00	0.00	0.00
401-9221	LEBANON CHRISTIAN AUXILIARY SERVICES FY 21	67,113.73	0.00	21,373.11	0.00	88,486.84	0.00	0.00	0.00
401-9222	Lebanon Christian Auxiliary Services FY 22	6.50	21.79	348,391.85	39,968.30	203,107.47	145,290.88	73,227.37	72,063.51
432-9009	MANAGEMENT INFORMATION SYSTEM	0.00	0.00	0.00	0.00	0.00	0.00	0.00	0.00
432-9010	MANAGEMENT INFORMATION SYSTEM	0.00	0.00	0.00	0.00	0.00	0.00	0.00	0.00
432-9011	MANAGEMENT INFORMATION SYSTEM	0.00	0.00	0.00	0.00	0.00	0.00	0.00	0.00
432-9012	MANAGEMENT INFORMATION SYSTEM	0.00	0.00	0.00	0.00	0.00	0.00	0.00	0.00
440-9006	Entry Year Fund FY 2006	0.00	0.00	0.00	0.00	0.00	0.00	0.00	0.00
440-9007	Entry Year Fund FY 2007	0.00	0.00	0.00	0.00	0.00	0.00	0.00	0.00
440-9008	Entry Year Fund FY 2008	0.00	0.00	0.00	0.00	0.00	0.00	0.00	0.00
440-9009	Entry Year Fund FY 2009	0.00	0.00	0.00	0.00	0.00	0.00	0.00	0.00
451-9009	DATA COMMUNICATION FUND	0.00	0.00	0.00	0.00	0.00	0.00	0.00	0.00

Full Account Code	Description	Initial Cash	MTD Received	FYTD Received	MTD Expended	FYTD Expended	Fund Balance	Encumbrance	Unencumbered Balance
451-9010	DATA COMMUNICATION FUND	\$ 0.00	\$ 0.00	\$ 0.00	\$ 0.00	\$ 0.00	\$ 0.00	\$ 0.00	\$ 0.00
451-9011	DATA COMMUNICATION FUND	0.00	0.00	0.00	0.00	0.00	0.00	0.00	0.00
451-9012	DATA COMMUNICATION FUND	0.00	0.00	0.00	0.00	0.00	0.00	0.00	0.00
451-9013	DATA COMMUNICATION FUND	0.00	0.00	0.00	0.00	0.00	0.00	0.00	0.00
451-9014	FY 14 Network Subsidy	0.00	0.00	0.00	0.00	0.00	0.00	0.00	0.00
451-9015	FY 15 Network Subsidy	0.00	0.00	0.00	0.00	0.00	0.00	0.00	0.00
451-9016	FY 16 NETWORK SUBSIDY	0.00	0.00	0.00	0.00	0.00	0.00	0.00	0.00
451-9017	Connectivity Grant FY 17	0.00	0.00	0.00	0.00	0.00	0.00	0.00	0.00
451-9018	FY 18 Connectivity Grant	0.00	0.00	0.00	0.00	0.00	0.00	0.00	0.00
451-9019	FY 19 CONNECTIVITY GRANT	0.00	0.00	0.00	0.00	0.00	0.00	0.00	0.00
451-9020	FY 20 Connectivity Grant	0.00	0.00	0.00	0.00	0.00	0.00	0.00	0.00
451-9021	FY 21 CONNECTIVITY GRANT	9,000.00	0.00	0.00	0.00	9,000.00	0.00	0.00	0.00
451-9022	FY 22 Connectivity Grant	0.00	0.00	9,000.00	4,500.00	4,500.00	4,500.00	0.00	4,500.00
452-9003	SchoolNet Prof. Development Fund FY 2003	0.00	0.00	0.00	0.00	0.00	0.00	0.00	0.00
452-9100	SCHOOLNET PROFESS. DEVELOPMENT	0.00	0.00	0.00	0.00	0.00	0.00	0.00	0.00
452-9199	Schoolnet Learning Center Project FY 1999	0.00	0.00	0.00	0.00	0.00	0.00	0.00	0.00
459-9002	OHIO READS	0.00	0.00	0.00	0.00	0.00	0.00	0.00	0.00
459-9004	OHIO READS	0.00	0.00	0.00	0.00	0.00	0.00	0.00	0.00
459-9005	Ohio Reads Volunteer Fund FY 2005	0.00	0.00	0.00	0.00	0.00	0.00	0.00	0.00
459-9006	Ohio Reads Volunteer Grant	0.00	0.00	0.00	0.00	0.00	0.00	0.00	0.00
459-9007	Ohio Reads Volunteer Grant - FY 07	0.00	0.00	0.00	0.00	0.00	0.00	0.00	0.00
459-9100	Dunlavy Ohio Reads Fund FY 2000	0.00	0.00	0.00	0.00	0.00	0.00	0.00	0.00
460-9000	SUMMER INTERVENTION	0.00	0.00	0.00	0.00	0.00	0.00	0.00	0.00
460-9004	SUMMER INTERVENTION	0.00	0.00	0.00	0.00	0.00	0.00	0.00	0.00
460-9005	Summer Intervention Fund FY 2005	0.00	0.00	0.00	0.00	0.00	0.00	0.00	0.00
461-9014	Making Middle Grades Work Grant	0.00	0.00	0.00	0.00	0.00	0.00	0.00	0.00
461-9015	Making Middle Schools Work	0.00	0.00	0.00	0.00	0.00	0.00	0.00	0.00
461-9016	Making Middle Schools Work	0.00	0.00	0.00	0.00	0.00	0.00	0.00	0.00
461-9017	Making Middle Schools Work	0.00	0.00	0.00	0.00	0.00	0.00	0.00	0.00
461-9018	Making Middle Schools Work - LJHS	0.00	0.00	0.00	0.00	0.00	0.00	0.00	0.00
461-9019	Making Middle Schools Work	0.00	0.00	0.00	0.00	0.00	0.00	0.00	0.00
461-9020	Making Middle Schools Work	0.00	0.00	0.00	0.00	0.00	0.00	0.00	0.00
461-9021	Making Middle Schools Work	0.00	0.00	0.00	0.00	0.00	0.00	0.00	0.00
461-9022	Making Middle Schools Work	0.00	986.28	1,972.56	986.28	1,865.98	106.58	106.58	0.00
461-9118	Making Middle Grades Work -	115.34	0.00	0.00	0.00	0.00	115.34	0.00	115.34

Full Account Code	Description	Initial Cash	MTD Received	FYTD Received	MTD Expended	FYTD Expended	Fund Balance	Encumbrance	Unencumbered Balance
	Berry								
467-9020	Student Wellness and Success Fund	\$ 672,572.29	\$ 0.00	\$ 0.00	\$ 49,191.12	\$ 285,623.41	\$ 386,948.88	\$ 43,250.00	\$ 343,698.88
499-0000	Parent Mentor Grant	0.00	0.00	0.00	0.00	0.00	0.00	0.00	0.00
499-9001	School Bus Purchase Program	0.00	0.00	37,934.56	0.00	37,934.56	0.00	0.00	0.00
499-9002	School Bus Purchase Program	0.00	180,000.00	360,000.00	180,000.00	180,000.00	180,000.00	180,000.00	0.00
499-9008	MISCELLANEOUS STATE GRANT FUND	0.00	0.00	0.00	0.00	0.00	0.00	0.00	0.00
499-9009	MISCELLANEOUS STATE GRANT FUND	0.00	0.00	0.00	0.00	0.00	0.00	0.00	0.00
499-9013	Early Literacy Reading Readiness Grant	0.00	0.00	0.00	0.00	0.00	0.00	0.00	0.00
499-9019	School Safety Grant	0.00	0.00	0.00	0.00	0.00	0.00	0.00	0.00
499-9020	School Safety Grant	23,746.25	0.00	0.00	0.00	0.00	23,746.25	0.00	23,746.25
499-9021	Parent Mentor Grant FY 21	3.25	0.00	2,604.58	0.00	2,607.83	0.00	0.00	0.00
499-9022	PARENT MENTOR GRANT FY 22	0.00	8,254.60	29,980.68	8,396.47	30,122.55	(141.87)	0.00	(141.87)
499-9107	MISCELLANEOUS STATE GRANT FUND	0.00	0.00	0.00	0.00	0.00	0.00	0.00	0.00
504-9012		0.00	0.00	0.00	0.00	0.00	0.00	0.00	0.00
507-9021	ESSER Grant Funds (CoVid)	0.00	0.00	40,683.01	0.00	40,683.01	0.00	0.00	0.00
507-9022	ESSER II GRANT FUNDS (COVID)	21,900.00	103,653.62	996,481.86	358,319.02	1,369,774.24	(351,392.38)	246,133.92	(597,526.30)
507-9122	ESSER ARP GRANT FUNDS (COVID)	0.00	108,790.71	375,515.33	98,467.68	459,735.29	(84,219.96)	1,958,613.38	(2,042,833.34)
507-9322	ARP Homeless Grant	0.00	0.00	0.00	0.00	0.00	0.00	0.00	0.00
510-9021	Coronavirus Relief Fund	0.00	0.00	0.00	0.00	0.00	0.00	0.00	0.00
510-9999	Coronavirus Relief Fund - Sub Grant Award	0.00	0.00	0.00	0.00	0.00	0.00	0.00	0.00
516-9006	IDEA PART B GRANTS	0.00	0.00	0.00	0.00	0.00	0.00	0.00	0.00
516-9007	IDEA PART B GRANTS	0.00	0.00	0.00	0.00	0.00	0.00	0.00	0.00
516-9008	IDEA PART B GRANTS	0.00	0.00	0.00	0.00	0.00	0.00	0.00	0.00
516-9009	IDEA PART B GRANTS	0.00	0.00	0.00	0.00	0.00	0.00	0.00	0.00
516-9010	IDEA PART B GRANTS	0.00	0.00	0.00	0.00	0.00	0.00	0.00	0.00
516-9011	IDEA PART B GRANTS	0.00	0.00	0.00	0.00	0.00	0.00	0.00	0.00
516-9012	IDEA, Part B FY 12	0.00	0.00	0.00	0.00	0.00	0.00	0.00	0.00
516-9013	IDEA, Part B FY 13	0.00	0.00	0.00	0.00	0.00	0.00	0.00	0.00
516-9014	IDEA, Part B FY 14	0.00	0.00	0.00	0.00	0.00	0.00	0.00	0.00
516-9015	IDEA, Part B FY 15	0.00	0.00	0.00	0.00	0.00	0.00	0.00	0.00
516-9016	IDEA, Part B FY 16	0.00	0.00	0.00	0.00	0.00	0.00	0.00	0.00
516-9017	IDEA, PART B FY 17	0.00	0.00	0.00	0.00	0.00	0.00	0.00	0.00
516-9018	IDEA, PART B FY 18	0.00	0.00	0.00	0.00	0.00	0.00	0.00	0.00
516-9019	IDEA, PART B FY 19	0.00	0.00	0.00	0.00	0.00	0.00	0.00	0.00
516-9020	IDEA, PART B FY 20	0.00	0.00	0.00	0.00	0.00	0.00	0.00	0.00
516-9021	IDEA, PART B FY 21	17,218.85	0.00	255,183.42	0.00	272,402.27	0.00	0.00	0.00

Full Account Code	Description	Initial Cash	MTD Received	FYTD Received	MTD Expended	FYTD Expended	Fund Balance	Encumbrance	Unencumbered Balance
516-9022	IDEA, PART B FY 22	\$ 2,417.18	\$ 437,121.77	\$ 1,303,580.22	\$ 339,951.09	\$ 1,177,430.47	\$ 128,566.93	\$ 138,312.50	\$ (9,745.57)
516-9106	IDEA PART B GRANTS	0.00	0.00	0.00	0.00	0.00	0.00	0.00	0.00
516-9119	IDEA, Part B Restoration FY 19	0.00	0.00	0.00	0.00	0.00	0.00	0.00	0.00
516-9120	IDEA, PART B RESTORATION FY 20	0.00	0.00	0.00	0.00	0.00	0.00	0.00	0.00
516-9121	IDEA, PART B RESTORATION FY 21	25,800.00	0.00	83,202.71	0.00	109,002.71	0.00	0.00	0.00
516-9221	Parent Mentor Supplemental Mini-Grant	0.00	0.00	0.00	0.00	0.00	0.00	0.00	0.00
516-9222	IDEA, Part B ESSER Funds	0.00	10,428.24	34,413.69	12,304.24	30,604.69	3,809.00	3,809.00	0.00
516-932N	IDEA PART B GRANTS	0.00	0.00	0.00	0.00	0.00	0.00	0.00	0.00
516-9320	IDEA PART B GRANTS	0.00	0.00	0.00	0.00	0.00	0.00	0.00	0.00
532-932N		0.00	0.00	0.00	0.00	0.00	0.00	0.00	0.00
532-9320		0.00	0.00	0.00	0.00	0.00	0.00	0.00	0.00
533-9012	TITLE II D - TECHNOLOGY	0.00	0.00	0.00	0.00	0.00	0.00	0.00	0.00
533-9013	TITLE II D - TECHNOLOGY	0.00	0.00	0.00	0.00	0.00	0.00	0.00	0.00
551-9007	LIMITED ENGLISH PROFICIENCY	0.00	0.00	0.00	0.00	0.00	0.00	0.00	0.00
551-9008	LIMITED ENGLISH PROFICIENCY	0.00	0.00	0.00	0.00	0.00	0.00	0.00	0.00
551-9009	LIMITED ENGLISH PROFICIENCY	0.00	0.00	0.00	0.00	0.00	0.00	0.00	0.00
551-9010	LIMITED ENGLISH PROFICIENCY	0.00	0.00	0.00	0.00	0.00	0.00	0.00	0.00
551-9011	LIMITED ENGLISH PROFICIENCY	0.00	0.00	0.00	0.00	0.00	0.00	0.00	0.00
551-9012	Title III, LEP FY 12	0.00	0.00	0.00	0.00	0.00	0.00	0.00	0.00
551-9013	Title III, LEP FY 13	0.00	0.00	0.00	0.00	0.00	0.00	0.00	0.00
551-9014	Title III, LEP FY 14	0.00	0.00	0.00	0.00	0.00	0.00	0.00	0.00
551-9015	Title III, LEP FY 15	0.00	0.00	0.00	0.00	0.00	0.00	0.00	0.00
551-9016	Title III, LEP FY 16	0.00	0.00	0.00	0.00	0.00	0.00	0.00	0.00
551-9017	TITLE III, LEP FY 17	0.00	0.00	0.00	0.00	0.00	0.00	0.00	0.00
551-9018	TITLE III, LEP FY 18	0.00	0.00	0.00	0.00	0.00	0.00	0.00	0.00
551-9019	Title III, LEP FY 19	0.00	0.00	0.00	0.00	0.00	0.00	0.00	0.00
551-9020	TITLE III, LEP FY 20	0.00	0.00	0.00	0.00	0.00	0.00	0.00	0.00
551-9021	TITLE III, LEP FY 21	0.00	0.00	0.00	0.00	0.00	0.00	0.00	0.00
551-9022	Title III, LEP FY 22	0.00	2,786.07	21,844.34	3,146.07	19,876.73	1,967.61	1,967.61	0.00
551-9110	LIMITED ENGLISH PROFICIENCY	0.00	0.00	0.00	0.00	0.00	0.00	0.00	0.00
551-9111	LIMITED ENGLISH PROFICIENCY	0.00	0.00	0.00	0.00	0.00	0.00	0.00	0.00
551-9112	LIMITED ENGLISH PROFICIENCY	0.00	0.00	0.00	0.00	0.00	0.00	0.00	0.00
572-9006	TITLE I DISADVANTAGED CHILDREN	0.00	0.00	0.00	0.00	0.00	0.00	0.00	0.00

Full Account Code	Description	Initial Cash	MTD Received	FYTD Received	MTD Expended	FYTD Expended	Fund Balance	Encumbrance	Unencumbered Balance
572-9007	TITLE I DISADVANTAGED CHILDREN	\$ 0.00	\$ 0.00	\$ 0.00	\$ 0.00	\$ 0.00	\$ 0.00	\$ 0.00	\$ 0.00
572-9008	TITLE I DISADVANTAGED CHILDREN	0.00	0.00	0.00	0.00	0.00	0.00	0.00	0.00
572-9009	TITLE I DISADVANTAGED CHILDREN	0.00	0.00	0.00	0.00	0.00	0.00	0.00	0.00
572-9010	TITLE I DISADVANTAGED CHILDREN	0.00	0.00	0.00	0.00	0.00	0.00	0.00	0.00
572-9011	TITLE I DISADVANTAGED CHILDREN	0.00	0.00	0.00	0.00	0.00	0.00	0.00	0.00
572-9012	Title I FY 12	0.00	0.00	0.00	0.00	0.00	0.00	0.00	0.00
572-9013	Title I FY 13	0.00	0.00	0.00	0.00	0.00	0.00	0.00	0.00
572-9014	Title I FY 14	0.00	0.00	0.00	0.00	0.00	0.00	0.00	0.00
572-9015	Title I FY 15	0.00	0.00	0.00	0.00	0.00	0.00	0.00	0.00
572-9016	Title I FY 16	0.00	0.00	0.00	0.00	0.00	0.00	0.00	0.00
572-9017	TITLE I FY 17	0.00	0.00	0.00	0.00	0.00	0.00	0.00	0.00
572-9018	TITLE I FY 18	0.00	0.00	0.00	0.00	0.00	0.00	0.00	0.00
572-9019	Title I FY 19	0.00	0.00	0.00	0.00	0.00	0.00	0.00	0.00
572-9020	TITLE I FY 20	0.00	0.00	0.00	0.00	0.00	0.00	0.00	0.00
572-9021	TITLE I FY 21	11,213.49	0.00	178,717.53	0.00	161,920.33	28,010.69	0.00	28,010.69
572-9022	TITLE I FY 22	0.00	180,619.93	609,051.21	186,124.97	610,584.80	(1,533.59)	4,079.20	(5,612.79)
572-9109	TITLE I DISADVANTAGED CHILDREN	0.00	0.00	0.00	0.00	0.00	0.00	0.00	0.00
572-9110	TITLE I DISADVANTAGED CHILDREN	0.00	0.00	0.00	0.00	0.00	0.00	0.00	0.00
572-9111	TITLE I DISADVANTAGED CHILDREN	0.00	0.00	0.00	0.00	0.00	0.00	0.00	0.00
572-9112	TITLE I DISADVANTAGED CHILDREN	0.00	0.00	0.00	0.00	0.00	0.00	0.00	0.00
572-9113	TITLE I DISADVANTAGED CHILDREN	0.00	0.00	0.00	0.00	0.00	0.00	0.00	0.00
572-9114	Title I-D Delinquent FY 14	0.00	0.00	0.00	0.00	0.00	0.00	0.00	0.00
572-9115	Title I-D Delinquent FY 15	0.00	0.00	0.00	0.00	0.00	0.00	0.00	0.00
572-9121	TITLE I DISADVANTAGED CHILDREN	0.00	0.00	0.00	0.00	0.00	0.00	0.00	0.00
572-9122	Expanding Opportunities Grant FY22	0.00	23,606.18	32,888.68	11,633.84	20,007.84	12,880.84	11,156.00	1,724.84
572-932N	TITLE I DISADVANTAGED CHILDREN	0.00	0.00	0.00	0.00	0.00	0.00	0.00	0.00
572-9320	TITLE I DISADVANTAGED CHILDREN	0.00	0.00	0.00	0.00	0.00	0.00	0.00	0.00
572-953K	TITLE I DISADVANTAGED CHILDREN	0.00	0.00	0.00	0.00	0.00	0.00	0.00	0.00
572-953L	TITLE I DISADVANTAGED CHILDREN	0.00	0.00	0.00	0.00	0.00	0.00	0.00	0.00
572-953Q	TITLE I DISADVANTAGED CHILDREN	0.00	0.00	0.00	0.00	0.00	0.00	0.00	0.00

Full Account Code	Description	Initial Cash	MTD Received	FYTD Received	MTD Expended	FYTD Expended	Fund Balance	Encumbrance	Unencumbered Balance
572-953R	TITLE I DISADVANTAGED CHILDREN	\$ 0.00	\$ 0.00	\$ 0.00	\$ 0.00	\$ 0.00	\$ 0.00	\$ 0.00	\$ 0.00
573-9005	TITLE V INNOVATIVE EDUC PGM	0.00	0.00	0.00	0.00	0.00	0.00	0.00	0.00
573-9006	TITLE V INNOVATIVE EDUC PGM	0.00	0.00	0.00	0.00	0.00	0.00	0.00	0.00
573-9007	TITLE V INNOVATIVE EDUC PGM	0.00	0.00	0.00	0.00	0.00	0.00	0.00	0.00
573-9008	TITLE V INNOVATIVE EDUC PGM	0.00	0.00	0.00	0.00	0.00	0.00	0.00	0.00
573-9009	TITLE V INNOVATIVE EDUC PGM	0.00	0.00	0.00	0.00	0.00	0.00	0.00	0.00
584-9004	TITLE IV, PART A, STUDENT SUPPORT AND ACADEMIC ENRICHMENT PROGRAMS	0.00	0.00	0.00	0.00	0.00	0.00	0.00	0.00
584-9006	TITLE IV, PART A, STUDENT SUPPORT AND ACADEMIC ENRICHMENT PROGRAMS	0.00	0.00	0.00	0.00	0.00	0.00	0.00	0.00
584-9007	TITLE IV, PART A, STUDENT SUPPORT AND ACADEMIC ENRICHMENT PROGRAMS	0.00	0.00	0.00	0.00	0.00	0.00	0.00	0.00
584-9008	TITLE IV, PART A, STUDENT SUPPORT AND ACADEMIC ENRICHMENT PROGRAMS	0.00	0.00	0.00	0.00	0.00	0.00	0.00	0.00
584-9009	TITLE IV, PART A, STUDENT SUPPORT AND ACADEMIC ENRICHMENT PROGRAMS	0.00	0.00	0.00	0.00	0.00	0.00	0.00	0.00
584-9010	TITLE IV, PART A, STUDENT SUPPORT AND ACADEMIC ENRICHMENT PROGRAMS	0.00	0.00	0.00	0.00	0.00	0.00	0.00	0.00
584-9022	Title IV-A Student Support and Acad. Enrich.	0.00	15,657.40	43,091.80	10,784.71	34,384.71	8,707.09	8,707.09	0.00
584-9098	TITLE IV, PART A, STUDENT SUPPORT AND ACADEMIC ENRICHMENT PROGRAMS	0.00	0.00	0.00	0.00	0.00	0.00	0.00	0.00
584-9099	TITLE IV, PART A, STUDENT SUPPORT AND ACADEMIC ENRICHMENT PROGRAMS	0.00	0.00	0.00	0.00	0.00	0.00	0.00	0.00
587-9007	IDEA PRESCHOOL- HANDICAPPED	0.00	0.00	0.00	0.00	0.00	0.00	0.00	0.00
587-9008	IDEA PRESCHOOL- HANDICAPPED	0.00	0.00	0.00	0.00	0.00	0.00	0.00	0.00
587-9009	IDEA PRESCHOOL- HANDICAPPED	0.00	0.00	0.00	0.00	0.00	0.00	0.00	0.00
587-9010	IDEA PRESCHOOL- HANDICAPPED	0.00	0.00	0.00	0.00	0.00	0.00	0.00	0.00
587-9011	IDEA PRESCHOOL- HANDICAPPED	0.00	0.00	0.00	0.00	0.00	0.00	0.00	0.00
587-9012	IDEA, Preschool FY 12	0.00	0.00	0.00	0.00	0.00	0.00	0.00	0.00
587-9013	IDEA, Preschool FY 13	0.00	0.00	0.00	0.00	0.00	0.00	0.00	0.00

Full Account Code	Description	Initial Cash	MTD Received F	YTD Received	MTD Expended	FYTD Expended	Fund Balance	Encumbrance	Unencumbered Balance
587-9014	IDEA, Preschool FY 14	\$ 0.00	\$ 0.00	\$ 0.00	\$ 0.00	\$ 0.00	\$ 0.00	\$ 0.00	\$ 0.00
587-9015	IDEA, Preschool FY 15	0.00	0.00	0.00	0.00	0.00	0.00	0.00	0.00
587-9016	IDEA, Preschool FY 16	0.00	0.00	0.00	0.00	0.00	0.00	0.00	0.00
587-9017	IDEA, PRESCHOOL FY 17	0.00	0.00	0.00	0.00	0.00	0.00	0.00	0.00
587-9018	IDEA, Preschool FY 18	0.00	0.00	0.00	0.00	0.00	0.00	0.00	0.00
587-9019	IDEA, Preschool FY 19	0.00	0.00	0.00	0.00	0.00	0.00	0.00	0.00
587-9020	IDEA, PRESCHOOL FY 20	0.00	0.00	0.00	0.00	0.00	0.00	0.00	0.00
587-9021	IDEA, Preschool FY 21	0.00	0.00	0.00	0.00	0.00	0.00	0.00	0.00
587-9022	IDEA, Early Childhood Education FY 22	0.00	2,820.50	31,025.45	2,820.50	31,025.45	0.00	0.00	0.00
587-9119	IDEA, Preschool Restoration FY 19	0.00	0.00	0.00	0.00	0.00	0.00	0.00	0.00
587-9120	IDEA, PRESCHOOL RESTORATION FY 20	0.00	0.00	0.00	0.00	0.00	0.00	0.00	0.00
587-9121	Preschool Restoration Funds FY 21	22,093.64	0.00	36,327.38	0.00	58,421.02	0.00	0.00	0.00
587-9122	ARP Early Childhood Education	0.00	1,220.38	2,440.76	1,220.38	2,420.76	20.00	20.00	0.00
587-932N	IDEA PRESCHOOL- HANDICAPPED	0.00	0.00	0.00	0.00	0.00	0.00	0.00	0.00
587-9320	IDEA PRESCHOOL- HANDICAPPED	0.00	0.00	0.00	0.00	0.00	0.00	0.00	0.00
590-9005	IMPROVING TEACHER QUALITY	0.00	0.00	0.00	0.00	0.00	0.00	0.00	0.00
590-9006	IMPROVING TEACHER QUALITY	0.00	0.00	0.00	0.00	0.00	0.00	0.00	0.00
590-9007	IMPROVING TEACHER QUALITY	0.00	0.00	0.00	0.00	0.00	0.00	0.00	0.00
590-9008	IMPROVING TEACHER QUALITY	0.00	0.00	0.00	0.00	0.00	0.00	0.00	0.00
590-9009	IMPROVING TEACHER QUALITY	0.00	0.00	0.00	0.00	0.00	0.00	0.00	0.00
590-9010	IMPROVING TEACHER QUALITY	0.00	0.00	0.00	0.00	0.00	0.00	0.00	0.00
590-9011	Title II-A FY 11	0.00	0.00	0.00	0.00	0.00	0.00	0.00	0.00
590-9012	Title II-A FY 12	0.00	0.00	0.00	0.00	0.00	0.00	0.00	0.00
590-9013	Title II-A FY 13	0.00	0.00	0.00	0.00	0.00	0.00	0.00	0.00
590-9014	Title II-A FY 14	0.00	0.00	0.00	0.00	0.00	0.00	0.00	0.00
590-9015	Title II-A FY 15	0.00	0.00	0.00	0.00	0.00	0.00	0.00	0.00
590-9016	Title II-A FY 16	0.00	0.00	0.00	0.00	0.00	0.00	0.00	0.00
590-9017	TITLE II-A FY 17	0.00	0.00	0.00	0.00	0.00	0.00	0.00	0.00
590-9018	TITLE II-A FY 18	0.00	0.00	0.00	0.00	0.00	0.00	0.00	0.00
590-9019	TITLE II-A FY 19	0.00	0.00	0.00	0.00	0.00	0.00	0.00	0.00
590-9020	TITLE II-A FY 20	0.00	0.00	0.00	0.00	0.00	0.00	0.00	0.00
590-9021	TITLE II-A FY 21	39,779.30	0.00	22,193.17	0.00	61,972.47	0.00	0.00	0.00
590-9022	TITLE II-A FY 22	0.00	0.00	61,449.35	10,167.49	50,759.39	10,689.96	0.00	10,689.96
599-9006	MISCELLANEOUS FED. GRANT FUND	0.00	0.00	0.00	0.00	0.00	0.00	0.00	0.00
599-9008	MISCELLANEOUS FED. GRANT FUND	0.00	0.00	0.00	0.00	0.00	0.00	0.00	0.00
599-9009	MISCELLANEOUS FED. GRANT	0.00	0.00	0.00	0.00	0.00	0.00	0.00	0.00

Cash Summary Report

Full Account Code	Description	Initial Cash	MTD Received	FYTD Received	MTD Expended	FYTD Expended	Fund Balance	Encumbrance	Unencumbered Balance
	FUND								
599-9010	MISCELLANEOUS FED. GRANT FUND	\$ 0.00	\$ 0.00	\$ 0.00	\$ 0.00	\$ 0.00	\$ 0.00	\$ 0.00	\$ 0.00
599-9011	MISCELLANEOUS FED. GRANT FUND	0.00	0.00	0.00	0.00	0.00	0.00	0.00	0.00
599-9018	Title IV-A Student Support and Acad. Enrich.	0.00	0.00	0.00	0.00	0.00	0.00	0.00	0.00
599-9019	Title IV-A Student Support and Acad. Enrich.	0.00	0.00	0.00	0.00	0.00	0.00	0.00	0.00
599-9020	TITLE IV-A STUDENT SUPPORT AND ACAD. ENRICH.	0.00	0.00	0.00	0.00	0.00	0.00	0.00	0.00
599-9021	Title IV-A Student Support and Acad. Enrich.	5,392.00	0.00	12,311.93	0.00	17,703.93	0.00	0.00	0.00
599-9022	MISCELLANEOUS FED. GRANT FUND	0.00	0.00	0.00	0.00	0.00	0.00	0.00	0.00
Grand Total		\$ 40,378,871.53	\$ 6,300,468.06	\$ 76,372,652.88	\$ 8,378,259.76	\$ 72,125,879.84	\$ 44,625,644.57	\$ 6,949,689.43	\$ 37,675,955.14

Disbursement Summary Report

Reference Number Ch	eck Number Type	Date Name	Vendor # Status	Reconcile Date Void Date	Amount
38651	0 ACCOUNTS_PAYA 5/20 BLE	/2022 LEBANON CITY SCHOOLS	901041 RECONCILED	5/20/2022	\$ 23,941.53
38652	0 ACCOUNTS_PAYA 5/20 BLE		901022 RECONCILED	5/20/2022	11,690.47
38653	0 ACCOUNTS_PAYA 5/20 BLE	/2022 SERS	901030 RECONCILED	5/20/2022	1,948.28
38654	0 ACCOUNTS_PAYA 5/20 BLE	/2022 US BANK	901095 RECONCILED	5/31/2022	47,781.08
38655	0 ACCOUNTS_PAYA 5/20 BLE	/2022 Reserve Account	900003 RECONCILED	5/20/2022	3,000.00
38656	0 ACCOUNTS_PAYA 5/20 BLE	/2022 Huntington National Bank	900004 RECONCILED	5/20/2022	350,925.00
38657	0 ACCOUNTS_PAYA 5/20 BLE		901055 RECONCILED	5/20/2022	2,650.35
38658	0 ACCOUNTS_PAYA 5/31 BLE		901021 RECONCILED	5/31/2022	278.07
38659	0 ACCOUNTS_PAYA 5/20 BLE		901090 RECONCILED	5/20/2022	181,076.16
38660	0 ACCOUNTS_PAYA 5/31 BLE	/2022 LEBANON CITIZENS	901035 RECONCILED	5/31/2022	288.28
38661	0 ACCOUNTS_PAYA 5/31 BLE		901030 OUTSTANDING		118,928.00
38662	0 ACCOUNTS_PAYA 5/31 BLE	/2022 STRS OHIO	901022 OUTSTANDING		327,600.00
38305		2022 LEBANON CITY SCHOOL DISTRICT	901040 RECONCILED	5/23/2022	1,528,852.24
38311	180145 ACCOUNTS_PAYA 5/12 BLE		804873 RECONCILED	5/31/2022	218.92
38312	180146 ACCOUNTS_PAYA 5/12 BLE	/2022 RUMPKE OF OHIO INC.	804873 RECONCILED	5/31/2022	330.00
38313	180147 ACCOUNTS_PAYA 5/12 BLE	/2022 A BOOK COMPANY, LLC	807922 RECONCILED	5/31/2022	43.49
38314	180148 ACCOUNTS_PAYA 5/12 BLE		803100 RECONCILED	5/31/2022	750.00
38315	180149 ACCOUNTS_PAYA 5/12 BLE	/2022 Ace Hardware W.C.	802545 RECONCILED	5/31/2022	99.99
38316	180150 ACCOUNTS_PAYA 5/12 BLE	/2022 ACE RADIATOR INC.	808557 RECONCILED	5/31/2022	800.00
38317	180151 ACCOUNTS_PAYA 5/12 BLE	/2022 AIRGAS USA LLC	C 804036 RECONCILED	5/31/2022	155.30
38318	180152 ACCOUNTS_PAYA 5/12 BLE	/2022 ALCOR SUPPLY COMPANY	809425 RECONCILED	5/31/2022	4,533.90
38319	180153 ACCOUNTS_PAYA 5/12 BLE	/2022 ALLEN COUNTY ESC	806886 RECONCILED	5/31/2022	160.00
38320	180154 ACCOUNTS_PAYA 5/12 BLE	/2022 AMAZON CAPITAL	808695 RECONCILED	5/31/2022	7,809.53

Disbursement Summary Report

Reference Number	Check Number Type	Date	Name	Vendor # Status	Reconcile Date Void Da	te Amount
			SERVICES			
38321	180155 ACCOUNTS_PAYA BLE	5/12/2022	AMPLIFIED IT LLC	808043 RECONCILED	5/31/2022	\$ 12,744.00
38322	180156 ACCOUNTS_PAYA BLE	5/12/2022	APPLE INC.	10920 RECONCILED	5/31/2022	5,917.00
38323	180157 ACCOUNTS_PAYA BLE	5/12/2022	AREA PROGRESS COUNCIL	160735 RECONCILED	5/31/2022	300.00
38324	180158 ACCOUNTS_PAYA BLE	5/12/2022	ASSESSMENT TECHNOLOGIES A DIV.	50100 RECONCILED	5/31/2022	1,625.87
38325	180159 ACCOUNTS_PAYA BLE	5/12/2022	AVID SIGNS PLUS LLC.	809483 RECONCILED	5/31/2022	285.00
38326	180160 ACCOUNTS_PAYA BLE	5/12/2022	BANTA; TERAH	805886 RECONCILED	5/31/2022	46.98
38327	180161 ACCOUNTS_PAYA BLE	5/12/2022	BEST DRIVE LLC	807700 RECONCILED	5/31/2022	2,079.00
38328	180162 ACCOUNTS_PAYA BLE	5/12/2022	BIERKAN; MARK	807098 RECONCILED	5/31/2022	11.70
38329	180163 ACCOUNTS_PAYA BLE	5/12/2022	BIGGS; TREASA	809809 OUTSTANDING		25.00
38330	180164 ACCOUNTS_PAYA BLE	5/12/2022	BLICK ART MATERIALS	20520 RECONCILED	5/31/2022	10,903.33
38331	180165 ACCOUNTS_PAYA BLE	5/12/2022	BLUST MOTOR SERVICE INC	808305 RECONCILED	5/31/2022	361.11
38332	180166 ACCOUNTS_PAYA BLE	5/12/2022	BRAINPOP, LLC	20804 RECONCILED	5/31/2022	2,812.00
38333	180167 ACCOUNTS_PAYA BLE	5/12/2022	BRANT'S LLC	808907 OUTSTANDING		15.92
38334	180168 ACCOUNTS_PAYA BLE	5/12/2022	BRICKER & ECKLER LLP	20810 RECONCILED	5/31/2022	61.00
38335	180169 ACCOUNTS_PAYA BLE	5/12/2022	BUCKEYE POWER SALES CO. INC.	20934 RECONCILED	5/31/2022	228.38
38336	180170 ACCOUNTS_PAYA BLE	5/12/2022	BUTLER CO. ESC	804648 RECONCILED	5/31/2022	18,307.32
38337	180171 ACCOUNTS_PAYA BLE	5/12/2022	CALLAHAN; RANDY	30048 RECONCILED	5/31/2022	14.04
38338	180172 ACCOUNTS_PAYA BLE	5/12/2022	CDW GOVERNMENT INC.	30015 RECONCILED	5/31/2022	4,688.48
38339	180173 ACCOUNTS_PAYA BLE	5/12/2022	CHARD SNYDER & ASSOCIATES	806236 RECONCILED	5/31/2022	1,133.00
38340	180174 ACCOUNTS_PAYA BLE	5/12/2022	CICCARELLI; GLORIA	808117 OUTSTANDING		25.00
38341	180175 ACCOUNTS_PAYA BLE	5/12/2022	CINCINNATI BELL	802718 RECONCILED	5/31/2022	965.97
38342	180176 ACCOUNTS_PAYA BLE	5/12/2022	CINCINNATI BELL	802777 RECONCILED	5/31/2022	69.62
38343	180177 ACCOUNTS_PAYA	5/12/2022	CINCINNATI	802604 RECONCILED	5/31/2022	453.66

Reference Number	Check Number Type I	Date Name	Vendor # Status	Reconcile Date Void Date	Amount
	BLE	BELL			
38344	180178 ACCOUNTS_PAYA 5/12/2 BLE	022 CINCINNATI BELL	20566 RECONCILED	5/31/2022	\$ 457.62
38345	180179 ACCOUNTS_PAYA 5/12/2 BLE		30926 RECONCILED	5/31/2022	168.72
38346	180180 ACCOUNTS_PAYA 5/12/2 BLE	022 COCA COLA BOTTLING CO.	807475 RECONCILED	5/31/2022	1,560.51
38347	180181 ACCOUNTS_PAYA 5/12/2 BLE		121078 RECONCILED	5/31/2022	28.67
38348	180182 ACCOUNTS_PAYA 5/12/2 BLE		806528 RECONCILED	5/31/2022	219.69
38349	180183 ACCOUNTS_PAYA 5/12/2 BLE	022 CREECH'S	31579 RECONCILED	5/31/2022	3,375.00
38350	180184 ACCOUNTS_PAYA 5/12/2 BLE	022 CULLIGAN	31760 RECONCILED	5/31/2022	259.38
38351	180185 ACCOUNTS_PAYA 5/12/2 BLE	022 DALTON; BRIAN	40055 RECONCILED	5/31/2022	165.16
38352	180186 ACCOUNTS_PAYA 5/12/2 BLE	022 DELL MARKETING L.P.	40323 RECONCILED	5/31/2022	339,097.05
38353	180187 ACCOUNTS_PAYA 5/12/2 BLE		40670 RECONCILED	5/31/2022	307.20
38354	180188 ACCOUNTS_PAYA 5/12/2 BLE	022 DORN'S BUSINESS SOLUTIONS	40690 RECONCILED	5/31/2022	1,357.15
38355	180189 ACCOUNTS_PAYA 5/12/2 BLE		50175 RECONCILED	5/31/2022	459.89
38356	180190 ACCOUNTS_PAYA 5/12/2 BLE	022 ELING; KAREN	809814 RECONCILED	5/31/2022	199.00
38357	180191 ACCOUNTS_PAYA 5/12/2 BLE	022 ENSMAN; JENNIFER	806717 RECONCILED	5/31/2022	6.79
38358	180192 ACCOUNTS_PAYA 5/12/2 BLE	5	809630 RECONCILED	5/31/2022	67.00
38359	180193 ACCOUNTS_PAYA 5/12/2 BLE	022 EXPLORELEARNI NG	809149 RECONCILED	5/31/2022	920.00
38360	180194 ACCOUNTS_PAYA 5/12/2 BLE		809465 RECONCILED	5/31/2022	802.75
38361	180195 ACCOUNTS_PAYA 5/12/2 BLE	022 FIT & FUN PLAYSCAPES LLC	809795 RECONCILED	5/31/2022	1,170.00
38362	180196 ACCOUNTS_PAYA 5/12/2 BLE		60300 RECONCILED	5/31/2022	5,538.77
38363	180197 ACCOUNTS_PAYA 5/12/2 BLE		806490 RECONCILED	5/31/2022	35.19
38364	180198 ACCOUNTS_PAYA 5/12/2 BLE	022 FRANKS RESEARCH GROUP LLC	809256 RECONCILED	5/31/2022	2,125.00
38365	180199 ACCOUNTS_PAYA 5/12/2 BLE		802828 OUTSTANDING		47.62
38366	180200 ACCOUNTS_PAYA 5/12/2	022 FROST BROWN	803510 RECONCILED	5/31/2022	1,017.00

Reference Number	Check Number Type	Date Name	Vendor # Status	Reconcile Date	Void Date Amount
	BLE	TODD LLC			
38367	180201 ACCOUNTS_PAYA 5/12/ BLE	2022 FUNKE; TRACY	809147 OUTSTANDING		\$ 107.82
38368	180202 ACCOUNTS_PAYA 5/12/ BLE	2022 FUTURE THINK	809732 RECONCILED	5/31/2022	2,250.00
38369	180203 ACCOUNTS_PAYA 5/12/ BLE	2022 GARLAND/DBS, INC	807775 RECONCILED	5/31/2022	1,487.00
38370	180204 ACCOUNTS_PAYA 5/12/ BLE	2022 GOPHER SPORT & STEM SUPPLIES	70430 RECONCILED	5/31/2022	257.61
38371	180205 ACCOUNTS_PAYA 5/12/ BLE	2022 GORDON FOOD SERVICE	70449 RECONCILED	5/31/2022	42,537.70
38372	180206 ACCOUNTS_PAYA 5/12/ BLE	2022 GOSNELL; DEBRAH	70456 RECONCILED	5/31/2022	54.29
38373	180207 ACCOUNTS_PAYA 5/12/ BLE	2022 GREAT MINDS PBC	809416 RECONCILED	5/31/2022	661.20
38374	180208 ACCOUNTS_PAYA 5/12/ BLE	2022 GREENE; CASEY	190500 OUTSTANDING		18.00
38375	180209 ACCOUNTS_PAYA 5/12/ BLE	2022 GURR, JOANNE	803080 RECONCILED	5/31/2022	90.00
38376	180210 ACCOUNTS_PAYA 5/12/ BLE	2022 HAHN; RACHEL	80000 RECONCILED	5/31/2022	16.85
38377	180211 ACCOUNTS_PAYA 5/12/ BLE	2022 HAUER MUSIC	807434 RECONCILED	5/31/2022	63.85
38378	180212 ACCOUNTS_PAYA 5/12/ BLE	2022 HENDERSON; HEATHER	809807 RECONCILED	5/31/2022	25.00
38379	180213 ACCOUNTS_PAYA 5/12/ BLE		809785 RECONCILED	5/31/2022	11.00
38380	180214 ACCOUNTS_PAYA 5/12/ BLE		Y 808827 RECONCILED	5/31/2022	2.34
38381	180215 ACCOUNTS_PAYA 5/12/ BLE	2022 HODGES; KRISTEN	806523 RECONCILED	5/31/2022	35.57
38382	180216 ACCOUNTS_PAYA 5/12/ BLE		808338 OUTSTANDING		13.46
38383	180217 ACCOUNTS_PAYA 5/12/ BLE		80907 RECONCILED	5/31/2022	1,117.28
38384	180218 ACCOUNTS_PAYA 5/12/ BLE		90030 RECONCILED	5/31/2022	118.00
38385	180219 ACCOUNTS_PAYA 5/12/ BLE	2022 IMPACTDS CONSULTING LLC	809257 RECONCILED	5/31/2022	4,920.00
38386	180220 ACCOUNTS_PAYA 5/12/ BLE	2022 INSTITUTE FOR MULTI-SENSORY	807144 RECONCILED	5/31/2022	1,275.00
38387	180221 ACCOUNTS_PAYA 5/12/ BLE		I 808612 RECONCILED	5/31/2022	552.00
38388	180222 ACCOUNTS_PAYA 5/12/ BLE		805667 RECONCILED	5/31/2022	6,295.90

Reference Number 0	Check Number Type Date	Name	Vendor # Status	Reconcile Date Void Da	ate Amount
		INC			
38389	180223 ACCOUNTS_PAYA 5/12/2022 BLE	J.W. PEPPER & SON INC.	802092 RECONCILED	5/31/2022	\$ 396.99
38390	180224 ACCOUNTS_PAYA 5/12/2022 BLE	JONES SCHOOL SUPPLY CO INC	809782 RECONCILED	5/31/2022	187.95
38391	180225 ACCOUNTS_PAYA 5/12/2022 BLE	KOI AUTO PARTS	120430 RECONCILED	5/31/2022	96.79
38392	180226 ACCOUNTS_PAYA 5/12/2022 BLE	KROGER CO.	110545 RECONCILED	5/31/2022	1,126.47
38393	180227 ACCOUNTS_PAYA 5/12/2022 BLE	LEARNING A-Z	802419 RECONCILED	5/31/2022	912.00
38394	180228 ACCOUNTS_PAYA 5/12/2022 BLE	LEBANON FORD	30530 RECONCILED	5/31/2022	1,365.92
38395	180229 ACCOUNTS_PAYA 5/12/2022 BLE	LINE; TINA	809547 OUTSTANDING		25.00
38396	180230 ACCOUNTS_PAYA 5/12/2022 BLE	LINEHAUL HEAVY DUTY LLC	805272 RECONCILED	5/31/2022	1,863.92
38397	180231 ACCOUNTS_PAYA 5/12/2022 BLE	LYKINS; DOROTHY	809808 OUTSTANDING		25.00
38398	180232 ACCOUNTS_PAYA 5/12/2022 BLE	MANSFIELD OIL COMPANY	807959 RECONCILED	5/31/2022	33,008.57
38399	180233 ACCOUNTS_PAYA 5/12/2022 BLE	MARCHING SHOW CONCEPTS	809140 RECONCILED	5/31/2022	10,715.00
38400	180234 ACCOUNTS_PAYA 5/12/2022 BLE	MARSH; ASHLEY	803421 RECONCILED	5/31/2022	85.00
38401	180235 ACCOUNTS_PAYA 5/12/2022 BLE	MASON CITY SCHOOLS	610990 RECONCILED	5/31/2022	150.00
38402	180236 ACCOUNTS_PAYA 5/12/2022 BLE	MAXIM HEALTHCARE	805953 RECONCILED	5/31/2022	3,300.00
38403	180237 ACCOUNTS_PAYA 5/12/2022 BLE	MCGRAW-HILL SCHOOL EDUCATION	806332 RECONCILED	5/31/2022	88.05
38404	180238 ACCOUNTS_PAYA 5/12/2022 BLE	MCHENRY; SHERI	130745 RECONCILED	5/31/2022	7.02
38405	180239 ACCOUNTS_PAYA 5/12/2022 BLE	MFAC LLC	129900 RECONCILED	5/31/2022	2,959.00
38406	180240 ACCOUNTS_PAYA 5/12/2022 BLE	MIGUELL: KATHLEEN	809781 OUTSTANDING		270.20
38407	180241 ACCOUNTS_PAYA 5/12/2022 BLE	MINUTEMAN PRESS	131320 RECONCILED	5/31/2022	2,913.66
38408	180242 ACCOUNTS_PAYA 5/12/2022 BLE	MOCKABEE; SARAH	808839 RECONCILED	5/31/2022	125.31
38409	180243 ACCOUNTS_PAYA 5/12/2022 BLE	NASCO EDUCATION	140010 RECONCILED	5/31/2022	717.32
38410	180244 ACCOUNTS_PAYA 5/12/2022 BLE	NOVO PRINT USA INC.	808723 OUTSTANDING		895.00
38411	180245 ACCOUNTS_PAYA 5/12/2022 BLE	NYE; TARA	806488 RECONCILED	5/31/2022	42.12

Reference Number	Check Number Type	Date	Name	Vendor # Status	Reconcile Date Void Date	Amount
38412	180246 ACCOUNTS_PAYA BLE	A 5/12/2022	O'REILLY AUTO PARTS	808521 RECONCILED	5/31/2022	\$ 518.50
38413	180247 ACCOUNTS_PAYA BLE	A 5/12/2022	OCTELA	804558 OUTSTANDING		146.00
38414	180248 ACCOUNTS_PAYA BLE	A 5/12/2022	OHSAA	802132 RECONCILED	5/31/2022	1,150.00
38415	180249 ACCOUNTS_PAYA BLE	A 5/12/2022	ONE STOP PRINTING	150447 OUTSTANDING		487.25
38416	180250 ACCOUNTS_PAYA BLE	A 5/12/2022	OSU EXTENSION	808889 RECONCILED	5/31/2022	3,419.16
38417	180251 ACCOUNTS_PAYA BLE	A 5/12/2022	PARKS; DIAN	807655 RECONCILED	5/31/2022	25.00
38418	180252 ACCOUNTS_PAYA BLE	A 5/12/2022	PATRICK; SONYA	809810 OUTSTANDING		25.00
38419	180253 ACCOUNTS_PAYA BLE	A 5/12/2022	PATRIOT TEAM DISTRIBUTING INC	804196 RECONCILED	5/31/2022	347.00
38420	180254 ACCOUNTS_PAYA BLE	A 5/12/2022	PETROCHOICE OHIO	804199 RECONCILED	5/31/2022	578.81
38421	180255 ACCOUNTS_PAYA BLE	A 5/12/2022	PHILLIPS SUPPLY CO.	160320 RECONCILED	5/31/2022	13,836.13
38422	180256 ACCOUNTS_PAYA BLE	A 5/12/2022	PITNEY BOWES GLOBAL FINANCIAL	160434 RECONCILED	5/31/2022	436.80
38423	180257 ACCOUNTS_PAYA BLE	5/12/2022	POWER OF THE PEN	160560 RECONCILED	5/31/2022	800.00
38424	180258 ACCOUNTS_PAYA BLE	A 5/12/2022	PREMIER OCCUPATIONAL HEALTH	808251 RECONCILED	5/31/2022	168.00
38425	180259 ACCOUNTS_PAYA BLE	A 5/12/2022	PROJECT LEAD THE WAY, INC.	807418 RECONCILED	5/31/2022	304.00
38426	180260 ACCOUNTS_PAYA BLE	A 5/12/2022	PURE WATER PARTNERS	809135 RECONCILED	5/31/2022	4,117.00
38427	180261 ACCOUNTS_PAYA BLE	A 5/12/2022	R.E.M. COMMUNICATIO NS INC.	805844 RECONCILED	5/31/2022	60,651.20
38428	180262 ACCOUNTS_PAYA BLE	A 5/12/2022	RAHMBERG STOVER & ASSOCIATES	809671 RECONCILED	5/31/2022	2,670.00
38429	180263 ACCOUNTS_PAYA BLE	A 5/12/2022	REITER DAIRY	809091 RECONCILED	5/31/2022	13,621.08
38430	180264 ACCOUNTS_PAYA BLE	A 5/12/2022	RUMPKE OF OHIO INC.	804873 RECONCILED	5/31/2022	4,042.00
38431	180265 ACCOUNTS_PAYA BLE	A 5/12/2022	RYDALCH; JANIS	180840 RECONCILED	5/31/2022	39.08
38432	180266 ACCOUNTS_PAYA BLE	A 5/12/2022	S&S SCHOOL BUS SEATS AND PARTS	809582 RECONCILED	5/31/2022	781.35

Reference Number	Check Number Type Date	Name	Vendor # Status	Reconcile Date Void Date	Amount
38433	180267 ACCOUNTS_PAYA 5/12/2022 BLE	SANTANDER BANK N.A.	809730 RECONCILED	5/31/2022	\$ 368,052.00
38434	180268 ACCOUNTS_PAYA 5/12/2022 BLE	SCHOLASTIC BOOK FAIRS, INC.	190292 RECONCILED	5/31/2022	5,446.05
38435	180269 ACCOUNTS_PAYA 5/12/2022 BLE	SCHOLASTIC MAGAZINES	190326 RECONCILED	5/31/2022	540.93
38436	180270 ACCOUNTS_PAYA 5/12/2022 BLE	SCHOOL HEALTH CORPORATION	190388 RECONCILED	5/31/2022	2,745.17
38437	180271 ACCOUNTS_PAYA 5/12/2022 BLE	SIMPLE SOLUTIONS LEARNING INC.	809776 RECONCILED	5/31/2022	5,649.88
38438	180272 ACCOUNTS_PAYA 5/12/2022 BLE	SPRINGBORO CITY SCHOOLS	191575 RECONCILED	5/31/2022	21,850.00
38439	180273 ACCOUNTS_PAYA 5/12/2022 BLE	STANTON'S SHEET MUSIC	191611 RECONCILED	5/31/2022	89.43
38440	180274 ACCOUNTS_PAYA 5/12/2022 BLE	STAPLES BUSINESS ADVANTAGE	804156 RECONCILED	5/31/2022	357.30
38441	180275 ACCOUNTS_PAYA 5/12/2022 BLE	STUDIES WEEKLY	802988 RECONCILED	5/31/2022	611.25
38442	180276 ACCOUNTS_PAYA 5/12/2022 BLE	SWOCA	21110 RECONCILED	5/31/2022	14,733.40
38443	180277 ACCOUNTS_PAYA 5/12/2022 BLE	TAULBEE; SAVANNAH	809546 RECONCILED	5/31/2022	25.00
38444	180278 ACCOUNTS_PAYA 5/12/2022 BLE	THE CITY OF LEBANON	30840 RECONCILED	5/31/2022	63,570.80
38445	180279 ACCOUNTS_PAYA 5/12/2022 BLE	THE LIBRARY STORE, INC.	120750 RECONCILED	5/31/2022	1,991.93
38446	180280 ACCOUNTS_PAYA 5/12/2022 BLE	TREASURER OF STATE	520037 RECONCILED	5/31/2022	1,840.90
38447	180281 ACCOUNTS_PAYA 5/12/2022 BLE	TRIMBACH, NOAH	807363 RECONCILED	5/31/2022	25.00
38448	180282 ACCOUNTS_PAYA 5/12/2022 BLE	TROPHY AWARDS	200559 RECONCILED	5/31/2022	147.36
38449	180283 ACCOUNTS_PAYA 5/12/2022 BLE	TURPIN; LIBBY	611221 RECONCILED	5/31/2022	799.08
38450	180284 ACCOUNTS_PAYA 5/12/2022 BLE	VAUGHN; KATHY	220115 RECONCILED	5/31/2022	33.96
38451	180285 ACCOUNTS_PAYA 5/12/2022 BLE	VERIZON WIRELESS	806436 RECONCILED	5/31/2022	1,251.92
38452	180286 ACCOUNTS_PAYA 5/12/2022 BLE	VERNON; KASSIDY	809779 RECONCILED	5/31/2022	145.00
38453	180287 ACCOUNTS_PAYA 5/12/2022 BLE	VERTICAL SYSTEMS ELEVATOR	220162 RECONCILED	5/31/2022	626.99
38454	180288 ACCOUNTS_PAYA 5/12/2022 BLE	VISTA CONSULTING GROUP, LLC	804115 RECONCILED	5/31/2022	3,215.00

Reference Number	Check Number Type	Date	Name	Vendor # Status	Reconcile Date Vo	bid Date Amount
38455	180289 ACCOUNTS_PAYA BLE	5/12/2022	W.R. HACKETT, INC.	804035 RECONCILED	5/31/2022	\$ 17,555.17
38456	180290 ACCOUNTS_PAYA BLE	5/12/2022	WARREN COUNTY ESC	230196 RECONCILED	5/31/2022	34,011.00
38457	180291 ACCOUNTS_PAYA BLE	5/12/2022	WARREN COUNTY WATER AND SEWER	230597 RECONCILED	5/31/2022	1,241.23
38458	180292 ACCOUNTS_PAYA BLE	5/12/2022	WOLF; DAWN	807690 OUTSTANDING		25.00
38459	180293 ACCOUNTS_PAYA BLE	5/12/2022	WOMACK, CARISSA	807394 OUTSTANDING		17.55
38460	180294 ACCOUNTS_PAYA BLE	5/12/2022	ZANER-BLOSER, INC.	20460 RECONCILED	5/31/2022	674.71
11980	180295 REFUND	5/13/2022	SWIFT, ELIZABETH	802503 OUTSTANDING		250.00
11981	180296 REFUND	5/13/2022	Allen, Shannon & Leo	805912 OUTSTANDING		60.00
38461	180297 PAYROLL	5/20/2022	LEBANON CITY SCHOOL DISTRICT	901040 RECONCILED	5/23/2022	1,527,183.00
38462	180299 PAYROLL	5/20/2022	LEBANON CITY SCHOOL DISTRICT	901040 RECONCILED	5/23/2022	218,170.96
38463	180300 ACCOUNTS_PAYA BLE	5/19/2022	ABBOTT; KATHRYN	802287 OUTSTANDING		10.00
38464	180301 ACCOUNTS_PAYA BLE	5/19/2022	ACADEMIC AND BEHAVIOR	809696 OUTSTANDING		843.75
38465	180302 ACCOUNTS_PAYA BLE	5/19/2022	ALC SCHOOLS	809200 RECONCILED	5/31/2022	8,230.00
38466	180303 ACCOUNTS_PAYA BLE	5/19/2022	AMAZON CAPITAL SERVICES	808695 RECONCILED	5/31/2022	4,753.78
38467	180304 ACCOUNTS_PAYA BLE	5/19/2022	AVID SIGNS PLUS LLC.	809483 OUTSTANDING		893.00
38468	180305 ACCOUNTS_PAYA BLE	5/19/2022	BAKER; DEBRA	601755 OUTSTANDING		10.00
38469	180306 ACCOUNTS_PAYA BLE	5/19/2022	BECKMAN ENVIRONMENTA L	20330 OUTSTANDING		133.10
38470	180307 ACCOUNTS_PAYA BLE	5/19/2022	BELLMAN, MARTA	807692 OUTSTANDING		46.25
38471	180308 ACCOUNTS_PAYA BLE	5/19/2022	BLICK ART MATERIALS	20520 RECONCILED	5/31/2022	2,460.31
38472	180309 ACCOUNTS_PAYA BLE	5/19/2022	BOYER; AMY	809652 OUTSTANDING		49.95
38473	180310 ACCOUNTS_PAYA BLE	5/19/2022	BRANT'S LLC	808907 OUTSTANDING		24.95
38474	180311 ACCOUNTS_PAYA	5/19/2022	BRENNAN, CHRIS	807511 OUTSTANDING		22.23

Reference Number	Check Number Type	Date Name	Vendor # Status	Reconcile Date Voi	d Date Amount
	BLE				
38475	180312 ACCOUNTS_PAYA 5/19/2 BLE	2022 BROOKS; MARGARET JO	20992 RECONCILED	5/31/2022	\$ 100.62
38476	180313 ACCOUNTS_PAYA 5/19/2 BLE	0	R 20934 RECONCILED	5/31/2022	75.14
38477	180314 ACCOUNTS_PAYA 5/19/2	2022 BULK	808620 RECONCILED	5/31/2022	988.14
38478	BLE 180315 ACCOUNTS_PAYA 5/19/2	BOOKSTORE 2022 BUTLER; SCOTT	21137 RECONCILED	5/31/2022	47.39
38479	BLE 180316 ACCOUNTS_PAYA 5/19/2 BLE	2022 CDW GOVERNMENT INC.	30015 RECONCILED	5/31/2022	351.31
38480	180317 ACCOUNTS_PAYA 5/19/2 BLE		30935 RECONCILED	5/31/2022	355.00
38481	180318 ACCOUNTS_PAYA 5/19/2 BLE		809762 RECONCILED	5/31/2022	123.65
38482	180319 ACCOUNTS_PAYA 5/19/2 BLE		808029 OUTSTANDING		10.00
38483	180320 ACCOUNTS_PAYA 5/19/2 BLE		31093 RECONCILED	5/31/2022	2,491.80
38484	180321 ACCOUNTS_PAYA 5/19/2 BLE		130074 OUTSTANDING		12.44
38485	180322 ACCOUNTS_PAYA 5/19/2 BLE	2022 CTL CORPORATION	806880 RECONCILED	5/31/2022	2,000.91
38486	180323 ACCOUNTS_PAYA 5/19/2 BLE		40323 RECONCILED	5/31/2022	12,510.36
38487	180324 ACCOUNTS_PAYA 5/19/2 BLE		40352 RECONCILED	5/31/2022	533.46
38488	180325 ACCOUNTS_PAYA 5/19/2 BLE	2022 DEYE; SHANNON R.	809812 RECONCILED	5/31/2022	240.00
38489	180326 ACCOUNTS_PAYA 5/19/2 BLE		40690 RECONCILED	5/31/2022	164.22
38490	180327 ACCOUNTS_PAYA 5/19/2 BLE		803962 OUTSTANDING		7,500.00
38491	180328 ACCOUNTS_PAYA 5/19/2 BLE	2022 FAIRFIELD CITY SCHOOL DISTRICT	60020 RECONCILED	5/31/2022	3,392.10
38492	180329 ACCOUNTS_PAYA 5/19/2 BLE		H 805418 RECONCILED	5/31/2022	71.96
38493	180330 ACCOUNTS_PAYA 5/19/2 BLE	2022 FLINN SCIENTIFIC, INC.	60300 RECONCILED	5/31/2022	76.08
38494	180331 ACCOUNTS_PAYA 5/19/2 BLE		808116 RECONCILED	5/31/2022	18.72
38495	180332 ACCOUNTS_PAYA 5/19/2 BLE	2022 FOLLETT CONTENT	809666 RECONCILED	5/31/2022	1,751.80

Reference Number	Check Number Type	Date	Name	Vendor # Status	Reconcile Date V	oid Date Amount
		S	OLUTIONS			
38496	180333 ACCOUNTS_PAYA 5 BLE		SERALD; YNDALL	809573 RECONCILED	5/31/2022	\$ 94.95
38497	180334 ACCOUNTS_PAYA 5 BLE	/19/2022 G	GORDON; BRET	805691 RECONCILED	5/31/2022	14.04
38498	180335 ACCOUNTS_PAYA 5 BLE	/19/2022 G	GRALER; MARK	70530 OUTSTANDING	3	42.01
38499	180336 ACCOUNTS_PAYA 5 BLE	/19/2022 H	IADDIX; GINGER	809701 OUTSTANDING	3	11.94
38500	180337 ACCOUNTS_PAYA 5 BLE	/19/2022 H	IAMILTON COUNTY ESC	80138 RECONCILED	5/31/2022	7,373.00
38501	180338 ACCOUNTS_PAYA 5 BLE	/19/2022 H	IAYNES; PATRICIA	806238 RECONCILED	5/31/2022	150.00
38502	180339 ACCOUNTS_PAYA 5 BLE	/19/2022 H	IENRY; IARGARET	80513 OUTSTANDING	5	44.33
38503	180340 ACCOUNTS_PAYA 5 BLE	/19/2022 H C	IERSHEY CREAMERY COMPANY	804945 RECONCILED	5/31/2022	1,064.28
38504	180341 ACCOUNTS_PAYA 5 BLE	/ 19/2022 H	IOPKINS; IATTHEW	808409 OUTSTANDING	3	113.49
38505	180342 ACCOUNTS_PAYA 5 BLE	/19/2022 H M	IOUGHTON AIFFLIN IARCOURT	804155 RECONCILED	5/31/2022	1,200.00
38506	180343 ACCOUNTS_PAYA 5 BLE	/19/2022 JS	S LANGUAGES LC	803721 RECONCILED	5/31/2022	360.00
38507	180344 ACCOUNTS_PAYA 5 BLE	/19/2022 K	ILLIN; JUZANNAH	809578 OUTSTANDING	3	2.34
38508	180345 ACCOUNTS_PAYA 5 BLE	/19/2022 K B	LOSTERMAN BAKING COMPANY	803558 RECONCILED	5/31/2022	2,397.92
38509	180346 ACCOUNTS_PAYA 5 BLE	/19/2022 L E	EBANON ELECTRIC EUPPLY INC.	120490 RECONCILED	5/31/2022	493.50
38510	180347 ACCOUNTS_PAYA 5 BLE	/19/2022 N	IANSFIELD OIL	807959 RECONCILED	5/31/2022	33,866.85
38511	180348 ACCOUNTS_PAYA 5 BLE	/19/2022 N	IAXIM IEALTHCARE	805953 RECONCILED	5/31/2022	836.00
38512	180349 ACCOUNTS_PAYA 5 BLE	/19/2022 M	4JI SOUNDSCAPE DESIGNS	809770 RECONCILED	5/31/2022	1,150.00
38513	180350 ACCOUNTS_PAYA 5 BLE	/19/2022 M	AODERN EASING	806608 RECONCILED	5/31/2022	10,649.55
38514	180351 ACCOUNTS_PAYA 5 BLE	/19/2022 M	AONTGOMERY COUNTY	131520 RECONCILED	5/31/2022	6,240.00
38515	180352 ACCOUNTS_PAYA 5 BLE		IWEA	805566 RECONCILED	5/31/2022	6,322.00
38516	180353 ACCOUNTS_PAYA 5 BLE	/19/2022 P	ANTLING; KEITH	809109 RECONCILED	5/31/2022	118.17
38517	180354 ACCOUNTS_PAYA 5	/19/2022 P	ILKERTON;	809805 OUTSTANDING	3	10.00

Reference Number C	Check Number Type Date	Name	Vendor # Status	Reconcile Date Void Date	Amount
	BLE	DAVID			
38518	180355 ACCOUNTS_PAYA 5/19/2022 BLE	PRC TECHNOLOGY GROUP LLC	807187 OUTSTANDING		\$ 1,044.00
38519	180356 ACCOUNTS_PAYA 5/19/2022 BLE	PREMIER OCCUPATIONAL HEALTH	808251 RECONCILED	5/31/2022	1,008.00
38520	180357 ACCOUNTS_PAYA 5/19/2022 BLE	RICE; BRENDA	180260 OUTSTANDING		10.00
38521	180358 ACCOUNTS_PAYA 5/19/2022 BLE	RIVERSIDE INSIGHTS	808815 RECONCILED	5/31/2022	1,502.67
38522	180359 ACCOUNTS_PAYA 5/19/2022 BLE	ROTELLO; ALISHA	804961 OUTSTANDING		8.78
38523	180360 ACCOUNTS_PAYA 5/19/2022 BLE	RUMPKE OF OHIO INC.	804873 RECONCILED	5/31/2022	343.31
38524	180361 ACCOUNTS_PAYA 5/19/2022 BLE	SAUL; KATHLEEN	190185 RECONCILED	5/31/2022	124.80
38525	180362 ACCOUNTS_PAYA 5/19/2022 BLE	SCHOOL HEALTH CORPORATION	190388 RECONCILED	5/31/2022	187.05
38526	180363 ACCOUNTS_PAYA 5/19/2022 BLE	SERSION; ANDREW	809340 RECONCILED	5/31/2022	3,494.41
38527	180364 ACCOUNTS_PAYA 5/19/2022 BLE	SNELL; DEBBIE	808520 RECONCILED	5/31/2022	20.48
38528	180365 ACCOUNTS_PAYA 5/19/2022 BLE	SOUTHERN OHIO PIZZA INC	808724 OUTSTANDING		844.95
38529	180366 ACCOUNTS_PAYA 5/19/2022 BLE	SOUTHWEST OHIO COUNCIL	808737 RECONCILED	5/31/2022	7,797.28
38530	180367 ACCOUNTS_PAYA 5/19/2022 BLE	STAPLES BUSINESS ADVANTAGE	804156 RECONCILED	5/31/2022	894.10
38531	180368 ACCOUNTS_PAYA 5/19/2022 BLE	STERLING PAPER COMPANY	191837 RECONCILED	5/31/2022	454.80
38532	180369 ACCOUNTS_PAYA 5/19/2022 BLE	SUNRISE COOPERATIVE INC.	807482 RECONCILED	5/31/2022	2,196.86
38533	180370 ACCOUNTS_PAYA 5/19/2022 BLE	SWOCA	21110 RECONCILED	5/31/2022	2,371.02
38534	180371 ACCOUNTS_PAYA 5/19/2022 BLE	TEACHERS DISCOVERY	200138 RECONCILED	5/31/2022	204.01
38535	180372 ACCOUNTS_PAYA 5/19/2022 BLE	THE ANDOVER BANK	808799 RECONCILED	5/31/2022	47,782.10
38536	180373 ACCOUNTS_PAYA 5/19/2022 BLE	THE KLEINGERS GROUP	806797 RECONCILED	5/31/2022	6,490.00
38537	180374 ACCOUNTS_PAYA 5/19/2022 BLE	THE LIBRARY STORE, INC.	120750 RECONCILED	5/31/2022	143.72
38538	180375 ACCOUNTS_PAYA 5/19/2022 BLE	TIBBS; PAT	200210 RECONCILED	5/31/2022	66.58
38539	180376 ACCOUNTS_PAYA 5/19/2022	TPRS BOOKS	809761 OUTSTANDING		230.00

Reference Number	Check Number Type	Date	Name	Vendor # Status	Reconcile Date Void Date	Amount
	BLE					
38540	180377 ACCOUNTS_PAY BLE	A 5/19/2022	WALT LUTI TIRE INC.	230070 RECONCILED	5/31/2022	\$ 40.27
38541	180378 ACCOUNTS_PAY BLE	A 5/19/2022	WARREN COUNTY AGRICULTURAL	809813 RECONCILED	5/31/2022	500.00
38542	180379 ACCOUNTS_PAY BLE	A 5/19/2022	WARREN COUNTY CAREER CENTER	230190 RECONCILED	5/31/2022	45.00
38543	180380 ACCOUNTS_PAY BLE	A 5/19/2022	WHITNEY; RHONDA	805975 OUTSTANDING		14.04
38544	180381 ACCOUNTS_PAY BLE	A 5/19/2022	WOOD, CASEY	806931 RECONCILED	5/31/2022	87.29
38545	180382 ACCOUNTS_PAY BLE	A 5/19/2022	WORLD FUEL SERVICES INC.	809664 RECONCILED	5/31/2022	731.28
38546	180383 ACCOUNTS_PAY BLE	A 5/5/2022	LEBANON CITY SCHOOLS	901041 RECONCILED	5/23/2022	20,793.39
38547	180384 ACCOUNTS_PAY BLE	A 5/5/2022	SERS	901030 RECONCILED	5/23/2022	1,948.28
38548	180385 ACCOUNTS_PAY BLE	A 5/5/2022	STRS OHIO	901022 RECONCILED	5/23/2022	11,666.65
38555	180386 ACCOUNTS_PAY BLE	A 5/26/2022	CROOKS: CASSIDY	809829 OUTSTANDING		30.00
38556	180387 ACCOUNTS_PAY BLE	A 5/26/2022	U.S. BANK	50555 OUTSTANDING		486.20
38560	180388 ACCOUNTS_PAY BLE	A 5/26/2022	EMBASSY SUITES; DUBLIN	50582 OUTSTANDING		1,032.00
38558	180389 ACCOUNTS_PAY BLE	A 5/26/2022	HOME DEPOT CREDIT SERVICES	80907 OUTSTANDING		264.61
38557	180390 ACCOUNTS_PAY BLE	A 5/26/2022	WALMART VISION CENTER	805457 OUTSTANDING		38.50
38561	180391 ACCOUNTS_PAY BLE	A 5/26/2022	BANTA; TERAH	805886 RECONCILED	5/31/2022	30.00
38559	180392 ACCOUNTS_PAY BLE	A 5/26/2022	GRANT US HOPE	808550 OUTSTANDING		3,000.00
38562	180393 ACCOUNTS_PAY BLE	A 5/31/2022	SCHOOL SPECIALTY/	30929 VOID	5/31/2022	37.07
38629	180394 ACCOUNTS_PAY BLE	A 5/31/2022	4IMPRINT, INC.	803345 OUTSTANDING		2,981.70
38610	180395 ACCOUNTS_PAY BLE	A 5/31/2022	ACE RADIATOR INC.	808557 OUTSTANDING		620.54
38626	180396 ACCOUNTS_PAY BLE	A 5/31/2022	AFFORDABLE LANGUAGE SERVICES	809194 OUTSTANDING		528.75
38613	180397 ACCOUNTS_PAY BLE	A 5/31/2022	ALLEN COUNTY ESC	806886 OUTSTANDING		800.00
38583	180398 ACCOUNTS_PAY	A 5/31/2022	AMAZON	808695 OUTSTANDING		928.23

Reference Number	Check Number Type Date	Name	Vendor # Status	Reconcile Date Void Date Amount
	BLE	CAPITAL SERVICES		
38615	180399 ACCOUNTS_PAYA 5/31/2022 BLE	APG OFFICE FURNISHINGS INC.	809219 OUTSTANDING	\$ 3,771.91
38568	180400 ACCOUNTS_PAYA 5/31/2022 BLE	APPLE INC.	10920 OUTSTANDING	77,285.00
38612	180401 ACCOUNTS_PAYA 5/31/2022 BLE	ARAMARK UNIFORM SERVICES	10925 OUTSTANDING	266.34
38621	180402 ACCOUNTS_PAYA 5/31/2022 BLE	AREA PROGRESS COUNCIL	160735 OUTSTANDING	250.00
38630	180403 ACCOUNTS_PAYA 5/31/2022 BLE	ARETZ FLORIST	10963 OUTSTANDING	819.75
38638	180404 ACCOUNTS_PAYA 5/31/2022 BLE	AWARDS OF EXCELLENCE	804212 OUTSTANDING	490.00
38609	180405 ACCOUNTS_PAYA 5/31/2022 BLE	BARNES & NOBLE, INC.	802957 OUTSTANDING	530.22
38632	180406 ACCOUNTS_PAYA 5/31/2022 BLE	BIERKAN; MARK	807098 OUTSTANDING	40.95
38588	180407 ACCOUNTS_PAYA 5/31/2022 BLE	BLICK ART MATERIALS	20520 OUTSTANDING	4,460.18
38591	180408 ACCOUNTS_PAYA 5/31/2022 BLE	BRENNAN, CHRIS	807511 OUTSTANDING	37.15
38571	180409 ACCOUNTS_PAYA 5/31/2022 BLE	BRICKER & ECKLER LLP	20810 OUTSTANDING	5,780.00
38577	180410 ACCOUNTS_PAYA 5/31/2022 BLE	BUTLER CO. ESC	804648 OUTSTANDING	11,079.00
38587	180411 ACCOUNTS_PAYA 5/31/2022 BLE	CALLAHAN; RANDY	30048 OUTSTANDING	18.72
38576	180412 ACCOUNTS_PAYA 5/31/2022 BLE	CAPITAL ONE	220900 OUTSTANDING	3,675.16
38594	180413 ACCOUNTS_PAYA 5/31/2022 BLE	CBTS	20563 OUTSTANDING	40.79
38599	180414 ACCOUNTS_PAYA 5/31/2022 BLE	CDW GOVERNMENT INC.	30015 OUTSTANDING	1,182.57
38574	180415 ACCOUNTS_PAYA 5/31/2022 BLE	CHILDREN'S HOSPITAL	805742 OUTSTANDING	11,718.30
38620	180416 ACCOUNTS_PAYA 5/31/2022 BLE	CLARKE POWER SERVICES; INC	804658 OUTSTANDING	1,335.62
38631	180417 ACCOUNTS_PAYA 5/31/2022 BLE	COOL; JACKSON	809758 OUTSTANDING	500.00
38611	180418 ACCOUNTS_PAYA 5/31/2022 BLE	CORPORATE DOCUMENT SOLUTIONS	31381 OUTSTANDING	97.97
38625	180419 ACCOUNTS_PAYA 5/31/2022 BLE	CTL CORPORATION	806880 OUTSTANDING	367.00

Reference Number C	Check Number Type Date	Name	Vendor # Status	Reconcile Date Void Date Amount
38604	180420 ACCOUNTS_PAYA 5/31/2022 BLE	DELL MARKETING L.P.	40323 OUTSTANDING	\$ 494.94
38582	180421 ACCOUNTS_PAYA 5/31/2022 BLE	DEMCO INC.	40352 OUTSTANDING	2,631.33
38580	180422 ACCOUNTS_PAYA 5/31/2022 BLE	DORN'S BUSINESS SOLUTIONS	40690 OUTSTANDING	662.36
38643	180423 ACCOUNTS_PAYA 5/31/2022 BLE	DUFF; JENNIFER	40813 OUTSTANDING	5.27
38584	180424 ACCOUNTS_PAYA 5/31/2022 BLE	DUKE ENERGY	30760 OUTSTANDING	8,923.22
38642	180425 ACCOUNTS_PAYA 5/31/2022 BLE	DYNAMIC INTERNET SOLUTIONS LLC	809803 OUTSTANDING	1,000.00
38628	180426 ACCOUNTS_PAYA 5/31/2022 BLE	ENNIS BRITTON CO. LPA	50660 OUTSTANDING	10,302.05
38607	180427 ACCOUNTS_PAYA 5/31/2022 BLE	ENSMAN; JENNIFER	806717 OUTSTANDING	10.18
38596	180428 ACCOUNTS_PAYA 5/31/2022 BLE	FELDMANN, KRISTI	806894 OUTSTANDING	7.38
38579	180429 ACCOUNTS_PAYA 5/31/2022 BLE	FIRST ADVANTAGE TAX	807093 OUTSTANDING	240.00
38593	180430 ACCOUNTS_PAYA 5/31/2022 BLE	FOLEY, KRISTA	804186 OUTSTANDING	49.14
38575	180431 ACCOUNTS_PAYA 5/31/2022 BLE	FOLLETT CONTENT SOLUTIONS	809666 OUTSTANDING	1,944.81
38598	180432 ACCOUNTS_PAYA 5/31/2022 BLE	GIBSON; CHERIE	806928 OUTSTANDING	30.78
38641	180433 ACCOUNTS_PAYA 5/31/2022 BLE	GRAINGER	804685 OUTSTANDING	31.91
38639	180434 ACCOUNTS_PAYA 5/31/2022 BLE	HAMILTON COUNTY ESC	80138 OUTSTANDING	1,937.33
38635	180435 ACCOUNTS_PAYA 5/31/2022 BLE	HEALTHCARE PROCESS	803575 OUTSTANDING	5,750.00
38617	180436 ACCOUNTS_PAYA 5/31/2022 BLE	HEINEMANN	802687 OUTSTANDING	136.40
38637	180437 ACCOUNTS_PAYA 5/31/2022 BLE	HELTON; DEBORAH	809158 OUTSTANDING	132.00
38606	180438 ACCOUNTS_PAYA 5/31/2022 BLE	HESTER; SARAH	807427 OUTSTANDING	39.09
38650	180439 ACCOUNTS_PAYA 5/31/2022 BLE	HINKLE; RODNEY	808827 OUTSTANDING	3.16
38622	180440 ACCOUNTS_PAYA 5/31/2022 BLE	HODGES; KRISTEN	806523 OUTSTANDING	30.37
38623	180441 ACCOUNTS_PAYA 5/31/2022 BLE	HOUGHTON MIFFLIN HARCOURT	804155 OUTSTANDING	4,225.85

Reference Number	Check Number Type	Date Name	Vendor # Status	Reconcile Date Void Date Amount
38589	180442 ACCOUNTS_PAYA 5/3 BLE	31/2022 IANNELLI; DAVIE	0 88000 OUTSTANDING	\$ 45.87
38563	180443 ACCOUNTS_PAYA 5/3 BLE	31/2022 IKEA U.S. RETAIL LLC	. 807287 OUTSTANDING	1,088.18
38624	180444 ACCOUNTS_PAYA 5/3 BLE		805667 OUTSTANDING E	27,575.00
38602	180445 ACCOUNTS_PAYA 5/3 BLE	31/2022 KENDRICK, LORA	A 807395 OUTSTANDING	220.27
38649	180446 ACCOUNTS_PAYA 5/3 BLE	31/2022 KONA ICE	805568 OUTSTANDING	262.00
38608	180447 ACCOUNTS_PAYA 5/3 BLE	31/2022 LEBANON LAROSA'S	120178 OUTSTANDING	292.41
38633	180448 ACCOUNTS_PAYA 5/3 BLE		805272 OUTSTANDING	550.62
38603	180449 ACCOUNTS_PAYA 5/3 BLE		805953 OUTSTANDING	660.00
38648	180450 ACCOUNTS_PAYA 5/3 BLE		807845 OUTSTANDING	600.00
38618	180451 ACCOUNTS_PAYA 5/3 BLE		809757 OUTSTANDING	500.00
38600	180452 ACCOUNTS_PAYA 5/3 BLE		131320 OUTSTANDING	159.54
38597	180453 ACCOUNTS_PAYA 5/3 BLE		131456 OUTSTANDING	16,922.45
38572	180454 ACCOUNTS_PAYA 5/3 BLE			1,130.50
38586	180455 ACCOUNTS_PAYA 5/3 BLE		140010 OUTSTANDING	161.32
38644	180456 ACCOUNTS_PAYA 5/3 BLE		806488 OUTSTANDING	25.74
38601	180457 ACCOUNTS_PAYA 5/3 BLE	31/2022 O'REILLY AUTO PARTS	808521 OUTSTANDING	462.54
38585	180458 ACCOUNTS_PAYA 5/3 BLE		808222 OUTSTANDING	372.42
38595	180459 ACCOUNTS_PAYA 5/3 BLE	31/2022 PATRIOT TEAM DISTRIBUTING INC	804196 OUTSTANDING	852.04
38647	180460 ACCOUNTS_PAYA 5/3 BLE		160434 OUTSTANDING	231.24
38564	180461 ACCOUNTS_PAYA 5/3 BLE		809582 OUTSTANDING	653.14
38578	180462 ACCOUNTS_PAYA 5/3 BLE		804198 OUTSTANDING	371.41
38614	180463 ACCOUNTS_PAYA 5/3		140041 OUTSTANDING	240.71

Reference Number	Check Number Type Date	Name	Vendor # Status	Reconcile Date Void Date Amount
	BLE	CORPORATION		
38645	180464 ACCOUNTS_PAYA 5/31/2022 BLE	SCHOOL HEALTH CORPORATION	190388 OUTSTANDING	\$ 155.30
38592	180465 ACCOUNTS_PAYA 5/31/2022 BLE	SCOTT'S AWARDS, INC.	804910 OUTSTANDING	2,238.50
38581	180466 ACCOUNTS_PAYA 5/31/2022 BLE	SECURE TRANSPORTATIO N	807870 OUTSTANDING	48,965.00
38619	180467 ACCOUNTS_PAYA 5/31/2022 BLE	SEEVERS; ISAAC	809438 OUTSTANDING	15.00
38636	180468 ACCOUNTS_PAYA 5/31/2022 BLE	SILCOX; DAVE	807279 OUTSTANDING	25.16
38567	180469 ACCOUNTS_PAYA 5/31/2022 BLE	SIMPLE SOLUTIONS LEARNING INC.	809776 OUTSTANDING	1,622.50
38646	180470 ACCOUNTS_PAYA 5/31/2022 BLE	SMITH TRAILER & EQUIPMENT INC	191148 OUTSTANDING	49.90
38573	180471 ACCOUNTS_PAYA 5/31/2022 BLE	SOUTHWEST OHIO COUNCIL	808737 OUTSTANDING	3,439.98
38566	180472 ACCOUNTS_PAYA 5/31/2022 BLE	SPATZ; GRACEE	809759 OUTSTANDING	500.00
38640	180473 ACCOUNTS_PAYA 5/31/2022 BLE	SPENCE: ANNA MARATOS	676001 OUTSTANDING	26.04
38590	180474 ACCOUNTS_PAYA 5/31/2022 BLE	STAPLES BUSINESS ADVANTAGE	804156 OUTSTANDING	545.45
38634	180475 ACCOUNTS_PAYA 5/31/2022 BLE	STIGLER SUPPLY CO.	191859 OUTSTANDING	1,285.40
38605	180476 ACCOUNTS_PAYA 5/31/2022 BLE	SWEETWATER SOUND INC.	802952 OUTSTANDING	625.19
38569	180477 ACCOUNTS_PAYA 5/31/2022 BLE	THE COLLEGE BOARD - AP EXAMS	803334 OUTSTANDING	51,403.00
38627	180478 ACCOUNTS_PAYA 5/31/2022 BLE	TOWNE PEST CONTROL	200392 OUTSTANDING	375.00
38616	180479 ACCOUNTS_PAYA 5/31/2022 BLE	VERTICAL SYSTEMS ELEVATOR	220162 OUTSTANDING	504.37
38565	180480 ACCOUNTS_PAYA 5/31/2022 BLE	WARREN COUNTY ESC	230196 OUTSTANDING	738,762.13
38570	180481 ACCOUNTS_PAYA 5/31/2022 BLE	WILLIAM H. SADLIER INC.	230592 OUTSTANDING	6,797.63
38666	180482 ACCOUNTS_PAYA 5/31/2022 BLE	APPLE INC.	10920 OUTSTANDING	1,196.00
38701	180483 ACCOUNTS_PAYA 5/31/2022 BLE	ARETZ FLORIST	10963 OUTSTANDING	310.00
38722	180484 ACCOUNTS_PAYA 5/31/2022	BALE COMPANY	20070 OUTSTANDING	1,138.65

Reference Number Ch	neck Number Type Date	Name	Vendor # Status	Reconcile Date Void Date Amount
	BLE			
38693	180485 ACCOUNTS_PAYA 5/31/2022 BLE	BECKMAN ENVIRONMENTA L	20330 OUTSTANDING	\$ 133.10
38671	180486 ACCOUNTS_PAYA 5/31/2022 BLE	BLICK ART MATERIALS	20520 OUTSTANDING	323.29
38739	180487 ACCOUNTS_PAYA 5/31/2022 BLE	BSN SPORTS , LLC	20920 OUTSTANDING	3,400.00
38706	180488 ACCOUNTS_PAYA 5/31/2022 BLE	CDW GOVERNMENT INC.	30015 OUTSTANDING	68,260.72
38667	180489 ACCOUNTS_PAYA 5/31/2022 BLE	CASE TOWING LLC	30202 OUTSTANDING	95.00
38689	180490 ACCOUNTS_PAYA 5/31/2022 BLE	COUNTRYSIDE YMCA	31487 OUTSTANDING	3,816.00
38715	180491 ACCOUNTS_PAYA 5/31/2022 BLE	CULLIGAN	31760 OUTSTANDING	447.70
38698	180492 ACCOUNTS_PAYA 5/31/2022 BLE	UNIVERSITY OF DAYTON	40165 OUTSTANDING	6,000.00
38744	180493 ACCOUNTS_PAYA 5/31/2022 BLE	DELL MARKETING L.P.	40323 OUTSTANDING	236.35
38678	180494 ACCOUNTS_PAYA 5/31/2022 BLE	DORN'S BUSINESS SOLUTIONS	40690 OUTSTANDING	399.67
38682	180495 ACCOUNTS_PAYA 5/31/2022 BLE	FLINN SCIENTIFIC, INC.	60300 OUTSTANDING	1,373.83
38723	180496 ACCOUNTS_PAYA 5/31/2022 BLE	GIBBS SMITH EDUCATION	70267 OUTSTANDING	2,967.30
38695	180497 ACCOUNTS_PAYA 5/31/2022 BLE	GOTTFRIED; JOSEPHINE	70470 OUTSTANDING	40.00
38734	180498 ACCOUNTS_PAYA 5/31/2022 BLE	HENRY; MARGARET	80513 OUTSTANDING	43.73
38746	180499 ACCOUNTS_PAYA 5/31/2022 BLE	KINGS LOCAL SCHOOL DISTRICT	110300 OUTSTANDING	150.00
38730	180500 ACCOUNTS_PAYA 5/31/2022 BLE	KOCH SPORTING GOODS	110441 OUTSTANDING	840.00
38721	180501 ACCOUNTS_PAYA 5/31/2022 BLE	KOCH REFRIGERATION CO.	110442 OUTSTANDING	789.08
38677	180502 ACCOUNTS_PAYA 5/31/2022 BLE	KROGER CO.	110545 OUTSTANDING	2,568.06
38714	180503 ACCOUNTS_PAYA 5/31/2022 BLE	LEBANON ELECTRIC SUPPLY INC.	120490 OUTSTANDING	1,337.00
38716	180504 ACCOUNTS_PAYA 5/31/2022 BLE	MINUTEMAN PRESS	131320 OUTSTANDING	2,393.61
38669	180505 ACCOUNTS_PAYA 5/31/2022	SCHOLASTIC INC	190324 OUTSTANDING	203.77

Reference Number	Check Number Type	Date Nam	e Vendor #	Status Reconcile Date	Void Date Amount
	BLE				
38680	180506 ACCOUNTS_PAYA 5/3 BLE	1/2022 STANTON'S SHEET MU		UTSTANDING	\$ 427.50
38665	180507 ACCOUNTS_PAYA 5/3 BLE	1/2022 WEST MUS COMPANY	IC 230420 O	UTSTANDING	1,815.85
38713	180508 ACCOUNTS_PAYA 5/3 BLE	1/2022 CINCINNA BELL	TI 802777 O	UTSTANDING	69.62
38668	180509 ACCOUNTS_PAYA 5/3 BLE		EX 802936 O	UTSTANDING	170.00
38686	180510 ACCOUNTS_PAYA 5/3 BLE	1/2022 FROST BRO TODD LLC	WN 803510 O	UTSTANDING	710.51
38704	180511 ACCOUNTS_PAYA 5/3 BLE			UTSTANDING	602.00
38692	180512 ACCOUNTS_PAYA 5/3 BLE		ETT, 804035 O	UTSTANDING	11,368.91
38742	180513 ACCOUNTS_PAYA 5/3 BLE			UTSTANDING	220.00
38729	180514 ACCOUNTS_PAYA 5/3 BLE			UTSTANDING	330.00
38728	180515 ACCOUNTS_PAYA 5/3 BLE); TONI 804878 O	UTSTANDING	160.00
38710	180516 ACCOUNTS_PAYA 5/3 BLE	1/2022 I SUPPLY COMPANY	805429 O	UTSTANDING	5,465.60
38708	180517 ACCOUNTS_PAYA 5/3 BLE		805568 O	UTSTANDING	180.00
38735	180518 ACCOUNTS_PAYA 5/3 BLE	1/2022 BAND SHO	PPE 805593 O	UTSTANDING	845.79
38741	180519 ACCOUNTS_PAYA 5/3 BLE	1/2022 INTERSTAT BILLING SI INC		UTSTANDING	4,108.45
38697	180520 ACCOUNTS_PAYA 5/3 BLE		S 805742 O	UTSTANDING	15,869.74
38683	180521 ACCOUNTS_PAYA 5/3 BLE		RAH 805886 O	UTSTANDING	17.44
38663	180522 ACCOUNTS_PAYA 5/3 BLE	1/2022 OHIO MIDI LEVEL ASSOCIATI		DUTSTANDING	175.00
38743	180523 ACCOUNTS_PAYA 5/3 BLE			UTSTANDING	40.00
38709	180524 ACCOUNTS_PAYA 5/3 BLE	1/2022 FOLLETT SCHOOL SOLUTION		DUTSTANDING	589.89
38670	180525 ACCOUNTS_PAYA 5/3 BLE		IILL 806332 O	DUTSTANDING	8,480.41
38690	180526 ACCOUNTS_PAYA 5/3 BLE			UTSTANDING	2,528.40

Reference Number	Check Number Type	Date Name	Vendor # Status	Reconcile Date Void Date Amount
38700	180527 ACCOUNTS_PAYA 5/31 BLE	./2022 MODERN LEASING	806608 OUTSTANDING	\$ 14,099.55
38725	180528 ACCOUNTS_PAYA 5/31 BLE		806652 OUTSTANDING	550.00
38717	180529 ACCOUNTS_PAYA 5/31 BLE		806886 OUTSTANDING	10.00
38738	180530 ACCOUNTS_PAYA 5/31 BLE		807434 OUTSTANDING	409.40
38691	180531 ACCOUNTS_PAYA 5/31 BLE	/2022 SUNRISE COOPERATIVE INC.	807482 OUTSTANDING	3,116.19
38733	180532 ACCOUNTS_PAYA 5/31 BLE		IS 807511 OUTSTANDING	130.11
38699	180533 ACCOUNTS_PAYA 5/31 BLE	/2022 WILSON; RONNI	E 807842 OUTSTANDING	46.25
38664	180534 ACCOUNTS_PAYA 5/31 BLE	./2022 A BOOK COMPANY, LLC	807922 OUTSTANDING	866.74
38726	180535 ACCOUNTS_PAYA 5/31 BLE		807959 OUTSTANDING	35,315.64
38684	180536 ACCOUNTS_PAYA 5/31 BLE		N 808019 OUTSTANDING	30.00
38696	180537 ACCOUNTS_PAYA 5/31 BLE	/2022 EAST MAIN PRODUCTIONS	808122 OUTSTANDING	1,288.00
38745	180538 ACCOUNTS_PAYA 5/31 BLE		808498 OUTSTANDING	5,000.00
38740	180539 ACCOUNTS_PAYA 5/31 BLE			77.00
38673	180540 ACCOUNTS_PAYA 5/31 BLE		808695 OUTSTANDING	14,969.40
38707	180541 ACCOUNTS_PAYA 5/31 BLE		808734 OUTSTANDING	14,775.00
38720	180542 ACCOUNTS_PAYA 5/31 BLE		808833 OUTSTANDING	564.32
38719	180543 ACCOUNTS_PAYA 5/31 BLE	/2022 OVERDRIVE INC	. 809241 OUTSTANDING	4,999.29
38732	180544 ACCOUNTS_PAYA 5/31 BLE	/2022 ALCOR SUPPLY COMPANY	809425 OUTSTANDING	195.80
38731	180545 ACCOUNTS_PAYA 5/31 BLE		809465 OUTSTANDING	500.00
38679	180546 ACCOUNTS_PAYA 5/31 BLE	/2022 GOFFINETT; COURTNEY	809572 OUTSTANDING	99.90
38718	180547 ACCOUNTS_PAYA 5/31 BLE		809615 OUTSTANDING	130.00
38676	180548 ACCOUNTS_PAYA 5/31 BLE		809759 OUTSTANDING	1,000.00
38727	180549 ACCOUNTS_PAYA 5/31	/2022 SKATEWAY DBA	809784 OUTSTANDING	153.00

Disbursement Summary Report

Reference Number	Check Number Type Date	Name	Vendor # Status	Reconcile Date Void Date Amount
	BLE			
38736	180550 ACCOUNTS_PAYA 5/31/2022 BLE	BETTS; KIERRA	809815 OUTSTANDING	\$ 10,000.00
38675	180551 ACCOUNTS_PAYA 5/31/2022 BLE	NEELEY; MADELYN	809816 OUTSTANDING	200.00
38694	180552 ACCOUNTS_PAYA 5/31/2022 BLE	INGRAM; CASSANDRA	809817 OUTSTANDING	500.00
38705	180553 ACCOUNTS_PAYA 5/31/2022 BLE	PHILIPPO; JILLIAN	809818 OUTSTANDING	1,000.00
38674	180554 ACCOUNTS_PAYA 5/31/2022 BLE	MOCKABEE; OWEN	809819 OUTSTANDING	500.00
38702	180555 ACCOUNTS_PAYA 5/31/2022 BLE	WILSON; NATALIE	809820 OUTSTANDING	1,000.00
38712	180556 ACCOUNTS_PAYA 5/31/2022 BLE	SCHREIER; LYDIA	809821 OUTSTANDING	500.00
38685	180557 ACCOUNTS_PAYA 5/31/2022 BLE	PAULMAN; ELIJAH	809822 OUTSTANDING	1,000.00
38672	180558 ACCOUNTS_PAYA 5/31/2022 BLE	LEONARD; CALEB	809823 OUTSTANDING	400.00
38687	180559 ACCOUNTS_PAYA 5/31/2022 BLE	CAIN; JORDAN	809824 OUTSTANDING	500.00
38688	180560 ACCOUNTS_PAYA 5/31/2022 BLE	DEMICHELE; ELENA	809825 OUTSTANDING	500.00
38681	180561 ACCOUNTS_PAYA 5/31/2022 BLE	LUKE; BEAU	809826 OUTSTANDING	500.00
38737	180562 ACCOUNTS_PAYA 5/31/2022 BLE	The Center for Gifted Studies	809833 OUTSTANDING	650.00
38724	180563 ACCOUNTS_PAYA 5/31/2022 BLE	HYATT PLACE BOWLING GREEN	809835 OUTSTANDING	561.43
38703	180564 ACCOUNTS_PAYA 5/31/2022 BLE	HACKNEY; RENEE	809838 OUTSTANDING	46.40
38711	180565 ACCOUNTS_PAYA 5/31/2022 BLE	SIMPLY COACHING AND TEACHING	809839 OUTSTANDING	110.00

Grand Total

\$ 7,149,253.67

Lebanon City School District Bank Reconciliation May 31, 2022

BANK ACCOUNTS

LCNB - OPERATING ACCOUNT	\$15,936,841.26
CHANGE FUNDS	\$60.00
ARBITER PAY START UP DEPOSIT	\$43,008.00

INVESTMENT ACCOUNTS

STAR OHIO - GENERAL (33648)	\$3,801,578.76
STAR OHIO - BOND RETIREMENT	\$132,046.51
STAR OHIO - CAPITAL PROJECTS	\$515,085.58
STAR OHIO - DOMINOS/ROSALIE SATCHELL SCHOLARSHIP	\$8,326.92
STAR OHIO - EXPENDABLE TRUST SCHOLARSHIPS	\$16,171.43
STAR OHIO - NONEXPENDABLE TRUST SCHOLARSHIPS	\$14,670.81
STAR OHIO - AUDREY AILEEN KITE SCHOLARSHIP	\$142,889.85
RED TREE INVESTMENT FUND	\$2,274,518.94
HUNTINGTON MONEY MARKET - 1041007845	\$4,330,197.72
HUNTINGTON MONEY MARKET - 1041010751	\$99,464.14
HUNTINGTON - 0242	\$1,119,076.16
HUNTINGTON - MONEY MARKET LOUISA JUREY WRIGHT (HCS021671) (NetXInvestor)	\$22,161.75
HUNTINGTON - MONEY MARKET GENERAL ACCOUNT (HCS021663) (NetXInvestor)	\$20,361.82
HUNTINGTON - HCS 020103 (NetXInvestor)	17,576,766.49
HUNTINGTON - HCS 020095 (NetXInvestor)	\$669.73

TOTAL \$46,053,895.87

O/S CHECKS - LCNB OPERATING

BANK ADJUSTMENTS

PAYROLL ADJUSTMENTS

DEPOSITS IN TRANSIT

ADJUSTED BANK BALANCE \$44,652,983.25 <u>BOOK BALANCE / ADJUSTMENTS</u> BOOK BALANCE \$44,625,644.57 (\$200.00) Cutstanding April Receipts - State of Ohio \$27,538.68 ADJUSTED BOOK BALANCE \$44,652,983.25 TIES TO FUND BALANCE \$44,652,983.25 TIES TO FUND BALANCE ON CASH SUMMARY REPORT Reviewed By: Karen Entry Date: 6/15/22

\$4.17

(\$1,400,916.79)

Lebanon City School District Payroll Reconciliation May 31, 2022

LCNB Payroll Account - Current Balance	281,486.88
Outstanding Checks	
O/S Checks - LCNB Payroll	(102,372.47)
Deposits in Transit	
Transfer from Operating Account to Cover Account Analysis Charge	106.52
Adjusted Bank Balance	179,220.93
Adjustments	
H.S.A. Deduction to be Refunded in February	241.50
Health/Dental/Life Memo PO's to be created for May	(177,917.27)
Reconciling Item	(14.92)
Deductions Remaining to be Processed Interest for April	(1,526.07) (4.17)
Adjusted Balance	0.00

Reconciliation Reviewed By: Karen Entin

Lebanon City School District Investment Report For the Month Ending May 31, 2022

Туре	Issuer	Cost	Coupon Rate	Maturity Date	Purchase Date	Yield to Maturity	Days to Maturity	Market Value
Турс	155001	Cost	Rate	Date	Date	waturity	wiaturity	value
FFCB Note (3133ELN26)	Red Tree Investments	124,923.75	0.26%	6/22/2022	6/22/2020	1.97%	22	124,969.33
FHLB Note (3130APXH3)	Red Tree Investments	135,000.00	0.80%	11/27/2023	11/29/2021	2.00%	545	131,787.14
FHLM Note (3137EAFA2)	Red Tree Investments	99,868.00	0.25%	12/4/2023	3/5/2021	0.30%	552	96,888.05
FHLB Note (3130ALSG0)	Red Tree Investments	64,909.65	0.25%	3/8/2024	5/24/2021	0.30%	647	62,514.13
FHLB Note (3130APH65)	Red Tree Investments	105,000.00	0.61%	10/25/2024	10/25/2021	0.61%	878	100,253.46
FHLB Note (3130APQ81)	Red Tree Investments	100,000.00	1.00%	11/8/2024	11/8/2021	2.89%	892	95,760.70
FHLM Note (3134GWZV1)	Red Tree Investments	95,000.00	0.65%		10/23/2020	0.65%	1,240	88,207.79
FHLB Note (3130ALKB9)	Red Tree Investments	90,000.00	0.75%	3/17/2026	3/17/2021	1.09%	1,386	84,899.39
US Treasury Note (91282CAW1)	Red Tree Investments	129,258.59			11/15/2021	1.95%	533	126,186.32
US Treasury Note (91282CBE0)	Red Tree Investments	158,562.50			10/25/2021	0.53%	594	154,293.76
US Treasury Note (9128283P3)	Red Tree Investments	78,968.75	2.25%	12/31/2024	4/21/2022	2.75%	945	79,159.36
US Treasury Bill (912796V89)	Red Tree Investments	109,879.10		6/7/2022	2/8/2022	0.33%	7	109,990.76
US Treasury Bill (912796R27)	Red Tree Investments	99,615.78	0.00%	12/29/2022		0.38%	212	99,063.00
Certificate of Deposit (856285TF8)	Red Tree Investments	247,132.00	1.60%	4/29/2025	4/29/2020	4.80%	1,064	238,094.38
Commerical Paper (89233HFV1)	Red Tree Investments	99,817.64	0.00%	6/29/2022	4/25/2022	1.01%	29	99,917.80
Commerical Paper (78015DGB0)	Red Tree Investments	109,612.31	0.00%	7/11/2022	3/11/2022	1.01%	41	109,869.54
Commerical Paper (17327BJ22)	Red Tree Investments	109,224.65		9/2/2022	3/11/2022	1.04%	94	109,548.67
Commerical Paper (53948BMG1)	Red Tree Investments	109,224.03		12/16/2022	3/25/2022	1.40%	199	109,548.07
Commerical Paper (33948BM01) Commerical Paper (89119BND4)	Red Tree Investments	98,524.28	0.00%	1/13/2022	4/25/2022	0.17%	227	98,553.50
	Red Tree Investments	98,324.28	0.00%	2/22/2023		2.51%	267	,
Commerical Paper (85324UPN7)		· · · · · ·			5/31/2022			107,889.43
Money Market	Red Tree Investments	2,691.89	0.01%	5/31/2022	5/30/2022	0.01%	-	2,691.89
Money Market	Star Ohio General Fund	3,797,778.13		5/31/2022	5/30/2022	0.15%	-	3,801,578.76
Money Market	Star Ohio Bond Retirement	131,914.50		5/31/2022	5/30/2022	0.15%	-	132,046.51
Money Market	Star Ohio Capital Projects	514,570.63	0.15%	5/31/2022	5/30/2022	0.15%	-	515,085.58
Money Market	Star Ohio Dominos Scholarship	8,318.59	0.15%	5/31/2022	5/30/2022	0.15%	-	8,326.92
Money Market	Star Ohio Expendable Trust Scholarships	16,155.26	0.15%	5/31/2022	5/30/2022	0.15%	-	16,171.43
Money Market	Star Ohio Nonexpendable Trust Scholarships	14,656.14	0.15%	5/31/2022	5/30/2022	0.15%	-	14,670.81
Money Market	Star Ohio Audrey Aileen Kite Scholarship	142,747.00	0.15%	5/31/2022	5/30/2022	0.15%	-	142,889.85
MMAX	Huntington National Bank	99,439.02	0.02%	5/31/2022	5/30/2022	0.02%	-	99,464.14
MMAX	Huntington National Bank	4,329,104.09		5/31/2022	5/30/2022	0.02%	-	4,330,197.72
Money Market	Huntington National Bank	76,682.96		5/31/2022	5/30/2022	0.03%		76,682.96
Commercial Paper	Huntington National Bank	10,530,789.07		various	various	0.00%		10,521,183.64
Certificates of Deposit	Huntington National Bank	2,000,000.00		various	various	various	-	1,952,625.00
FHLB Bond (3130ALRR7)	Huntington National Bank	1,000,000.00	1.00%	1/15/2026	10/28/2021	1.00%	1,325	941,370.00
FHLB Consolidated Bond (3130APHG3)		998,846.85	0.61%	9/26/2024	10/26/2021	0.61%	849	953,530.00
FHLB Consolidated Bond (3130APJZ9)	Huntington National Bank	1,000,000.00	1.20%	10/28/2026	10/28/2021	1.20%	1,611	933,070.00
FHLB Consolidated Bond (3130APKH7)		1,000,000.00	0.70%	10/28/2024	10/28/2021	0.70%	881	956,880.00
FHLB Consolidated Bond (3130APK38)	Huntington National Bank	1,000,000.00	0.88%	6/27/2025	10/27/2021	0.88%	1,123	940,890.00
Money Market (HCS-020095)	Huntington National Bank	669.62	0.01%	5/31/2022	5/30/2022	0.01%	-	669.73
Money Market (HCS-021663)	Huntington National Bank	20,358.57	0.01%	5/31/2022	5/30/2022	0.01%	-	20,361.82
Money Market (HCS-021671)	Huntington National Bank - Louisa Jurey Wright	22,158.22	0.01%	5/31/2022	5/30/2022	0.01%		22,161.75
Total Portfolic		\$28,978,70					_	\$28,609,06
Weighted Average Yield and Days to Mat	urit							
								5/31/2022

Lebanon City School District Interest Income for Month Ending May 31, 2022

Fund Name	Fund Number		Fund Balance	% of Total Fund Balance]	Interest to be Allocated	Interest to Post	
General Fund	001	\$	31,601,852.32	94.44%	\$	3,936.21	\$	3,717.50
Lebanon Athletics Facilities PI	003/9008	\$	44,768.76	0.13%	\$	3,936.21	\$	5.27
Construction Fund	004/9000	\$	44,856.94	0.13%	\$	3,936.21	\$	5.28
Food Service Fund	006	\$	416,312.31	1.24%	\$	3,936.21	\$	48.97
Peoples Friends of Academics	008/9002	\$	101,734.99	0.30%	\$	3,936.21	\$	11.97
Classroom Facilities Maint. Fund	034/0000	\$	952,187.16	2.85%	\$	3,936.21	\$	112.01
St. Francis Fund	401/9022	\$	99,397.80	0.30%	\$	3,936.21	\$	11.69
LUMK Fund	401/9122	\$	14,741.02	0.04%	\$	3,936.21	\$	1.73
Lebanon Christian Fund	401/9222	\$	185,209.00	0.55%	\$	3,936.21	\$	21.79
		\$	33,461,060.30	100.00%			\$	3,936.21
Classroom Facilities LFI Share	004/9003	\$		0.00%	\$	2,171.72	\$	
Classroom Facilities Fund State Share	010/9900	\$	-	0.00%	\$	2,171.72	\$	-
Classroom Facilities Fund Local Share	010/9900	\$ \$	- 152,784.33	100.00%	э \$	2,171.72	э \$	- 2,171.72
Classiooni Facilities Fund Local Share	010/9901	\$	152,784.33	100.00%	\$	2,1/1./2	\$	2,171.72
		ψ	132,784.35	100.0070			φ	2,1/11./2
Expendable Trust Accounts								
Coca-Cola Scholarship	007/9002	\$	6.75	0.03%	\$	10.74	\$	-
Administration Scholarship	007/9003	\$	2,379.15	9.88%	\$	10.74	\$	1.06
Dennis Jeffery Scholarship	007/9006	\$	652.33	2.71%	\$	10.74	\$	0.29
Jarod Bennett Scholarship	007/9009	\$	508.19	2.11%	\$	10.74	\$	0.23
Donald L. Palmer Scholarship	007/9013	\$	8,403.59	34.90%	\$	10.74	\$	3.75
Jerry Michael Scholarship	007/9014	\$	0.65	0.00%	\$	10.74	\$	-
Diversity/Achievement Scholarship	007/9017	\$	114.79	0.48%	\$	10.74	\$	0.05
Carolyn Lambert Scholarship	007/9018	\$	2.70	0.01%	\$	10.74	\$	-
Gloria Taylor Memorial Scholarship	007/9019	\$	11,807.34	49.04%	\$	10.74	\$	5.27
Molly McCool Scholarship	007/9100	\$	202.38	0.84%	\$	10.74	\$	0.09
		\$	24,077.87	100.00%			\$	10.74
Non-Expendable Trust Accounts								
Michael Rourke Scholarship	008/9001	\$	3,337.75	29.36%	\$	9.74	\$	2.86
Ron Lefeber Scholarship	008/9004	\$	8,029.79	70.64%	\$	9.74	\$	6.88
		\$	11,367.54	100.00%			\$	9.74
Bond Retirement Fund	002	\$	9,518,915.74				\$	87.66
PI Fund	003/9099	\$	1,956,798.17				\$	341.95
Audrey Aileen Kite Scholarship	003/9099	\$	142,760.33				\$	94.86
Dominos/Satchell Scholarship	007/9101	\$	8,319.46				\$	5.53
Louisa Wright Scholarship	008/0000	\$	15,448.96				\$	3.53
20030 Wight Scholarship	000/0000	φ						
		\$	45,291,532.70				\$	533.53
					~	175 - 17	¢	6 6 6 1 0 4

Grand Total Interest \$ 6,661.94

SECTION III

Fiscal Policy



Fiscal Policy



1. Structurally Balanced Budget

The annual Operating Budget will be structurally balanced throughout the budget process. Recurring revenues will equal or exceed recurring expenditures in both the proposed and adopted Operating Budgets. If a structural imbalance occurs, a plan will be developed by the Superintendent and Treasurer to bring the budget back into structural balance.

2. Report on How the Budget Is Balanced

The District Superintendent and Treasurer shall report to the Board on how the budget is balanced with a concise narrative, and if the budget is not in balance, the Superintendent and Treasurer will clearly delineate why and present a plan of options for corrective action within 90 days of the initial report.

3. General Fund Balance

The District shall maintain a General Fund Balance as follows:

• An unencumbered operating reserve equivalent to 10% (36.5 days of operating cash) or more of the General Fund's annual expenditure budget at fiscal year-end.

• The District will also only expend up to 100% of the District's annual available resources minus the prior year's reserve without board approval until an unencumbered operating reserve of 20% is met.

4. Use of One-Time Resources

Once the General Fund budget is brought into structural balance, one-time resources such as proceeds from asset sales, debt refinancing, one-time grants, revenue windfalls, budget savings, and similar non-recurring revenues shall not be used for current or new operating expenses. Appropriate uses of one-time resources include establishing and rebuilding emergency and operating reserves, early retirement of debt, capital expenditures and other non-recurring expenditures.

5. Accounting and Financial Reporting

The District will conform to generally accepted accounting principles as promulgated by Government Account Standards Board (GASB) and the Government Finance Officers Association (GFOA). Reporting will include the following:

• Interim Financial Reports: The Treasurer will prepare monthly financial reports for the Board of Education that analyze and evaluate the District's financial performance based upon the District's spending plan which is a month by month breakdown of anticipated revenues and expenditures for the entire fiscal year.

• Red Flag Exceptions: The Treasurer shall advise the Board of Education of significant negative or positive financial information as soon as he or she becomes aware of it and assesses the impact of the financial information on the District's financial situation.

6. Grants

District Staff will identify, apply for and effectively administer federal, state, local and other grants, which address the District's priorities and policy objectives and provide a positive cost benefit to the District, as determined by the Superintendent or his/her designee.

7. Financial Planning

The District shall develop a long-range financial plan that forecasts General Fund expenditures and revenues, which will include three years of history and five years of projections. The long-range financial plan will be updated and filed with the State of Ohio before every May 31st and October 31st. As part of the budget process, the Treasurer will advise the Board of potential long-range positive and negative trends along with an executive summary of those trends. The long-range financial plan should include an analysis of such factors as:

- State Revenue and Expenditure Impacts
- Legislative Issues Passed and Pending
- Real Estate Development Commercial and Residential
- Demographic Changes Effecting Student Population
- And Other Indicators Affecting Funding and Expenditures

8. General Obligation Debt Limits

In keeping with the policy of fiscal responsibility, the District will stay within the General Assemblies debt limitations of nine percent of its tax valuation, except where allowed by law.

9. Policy Annual Review

Each fiscal year, the District's Community Audit Advisory Committee (CAAC) will review/revise this policy and make recommendations to the Board of Education for adoption.